Statement of Accounts 2020 / 2021





Stafford Borough Council – Statement of Accounts

CONTENTS

	Page	e Nu	mber
Narrative Report	3	-	22
Statement of Responsibilities		23	
Comprehensive Income and Expenditure Account		25	
Movement in Reserves	26	-	27
Balance Sheet		28	
Cash Flow Statement		29	
Notes to the Accounts	30	-	83
Collection Fund	84	-	87
Glossary	88	-	94

This page is intentionally left blank

Narrative Report

The Statement of Accounts for the year ended 31 March 2021 has been prepared in accordance with the requirements of the Accounts and Audit Regulations 2015. The format reflects the requirements of the Code of Practice in Local Authority Accounting in the United Kingdom 2019/20 which is supported by the International Financial Reporting Standards (IFRS). The Statement of Accounts therefore aims to provide information for the 2020/21 financial year so that members of the public (including electors and residents of Stafford Borough), Council Members, partners, stakeholders and other interested parties are able to:

- See the performance of the Council including progress against its strategic objectives;
- Understand the overarching financial position of the Council;
- Have confidence that the public money with which the Council has been entrusted has been used and accounted for in an appropriate manner; and
- Have sight of the progress made in monitoring the key risks faced by the Council.

This Narrative Report is structured as follows:

- Overview of the Borough
- Finance and resource allocation
- Performance
- Future Outlook

1.1 Overview of the Borough

Stafford Borough is one of eight District and Borough Councils that make up the County of Staffordshire in the West Midlands. The Borough is a County town and the largest district geographically stretching across 59,187 hectares equating to approximately 230 miles. Predominately rural, its economic scale score of 84.71 ranks it as medium size by British standards.

Stafford Borough is resident to 135,880 people. The population has a lower proportion of people aged under five, under 16 and aged 16-64 compared to England. There are more people aged 65 and over in Stafford Borough compared to the England average. The overall population for Stafford Borough is projected to increase between 2016 and 2026 by 4% and is projected to see significant growth in people aged 65 and over (19%) and aged 85 and over (46%). The rate of increase in the number of older people in Stafford Borough is faster than the England average equating to 1,700 additional residents aged 85 and over by 2026.

There are two main town centres, Stafford and Stone, located within this Borough that act as the hubs delivering services to large rural hinterlands, and are important economic centres in their own right. Although relatively affluent, the Borough does experience pockets of deprivation where there are large stocks of social housing, high numbers of people who are out of work and claiming benefits. There are four lower super output areas (LSOAs) that fall within the most deprived national quintile in Stafford, making up around 5% of the total population (7,100 people). These areas fall within Highfields and Western Downs, Manor and Penkside.

Although some areas of Stafford Borough demonstrate positive results in terms of key quality of life indicators, there are a number of areas where families and communities face multiple issues such as unemployment or low incomes, low qualifications, poor housing or ill-health (physical and/or mental).

Unemployment and youth unemployment rates in Stafford Borough for January to December 2019 were lower than the national average. The proportion of people claiming out-of-work benefits is better than both the West Midlands and national average (4.4% compared to 7.3 and 6.5% respectively).

The percentage of adults aged 16-64 with NVQ level 3 or above is better than the national average. Stafford Borough also has fewer adults with no qualifications compared to the national average.

Overall life expectancy at birth in Stafford Borough is 80 years for men and 83 years for women, higher than and similar to the national averages respectively. However, both men and women who live in the most deprived areas of Stafford Borough live four and six years less than those living in less deprived areas. Healthy life expectancy in Stafford Borough is 66 years for men and 67 years for women, which is longer than average. Women in Stafford Borough spend more of their lives in poor health than men (17 years compared to 15).

Communities are becoming increasingly diverse and complex, with an increasingly ageing society and partnerships need to develop a proactive and sophisticated understanding of community needs to keep people safe. An evidence-based understanding of demand is needed to transform services intelligently and demonstrate value for money. There are some principle challenges and opportunities that local services and partnerships face and being prepared is key.

1.2 Political Composition and Leadership

Stafford Borough Council was formed on 1 April 1974, under the Local Government Act 1972, as a merger of the Municipal Borough of Stafford, Stone Urban District, Stafford Rural District and Stone Rural District and comprises of 23 ward areas. The Council is composed of 40 councillors who are elected every four years. The councillors are democratically accountable to residents of their wards. The political composition of seats (after the election in May 2019) for the 2020/21 financial year was as follows:

Party Name	Seats
Conservative	22
Labour	10
Independent	7
Green Party	1

All councillors meet together as the Council. Meetings of the Council are normally open to the public. Here Councillors decide the Council's overall policies and set the budget each year. The Council appoints the Leader of the Council who appoints the Cabinet. The Council appoints Scrutiny Committees which together with the Council hold the Leader and Cabinet to account.

The Cabinet is responsible for most day-to-day decisions and when major decisions are to be discussed or made; these are published in the forward plan. Decisions are made by the Cabinet in line with the Council's overall policies and budget. If the Cabinet wishes to make a decision which is outside the budget or policy framework, then this is referred to the Council as a whole to decide.

There are three scrutiny committees in place that support the work of the Cabinet and the Council as a whole. The scrutiny committees have been aligned to the Council's new Corporate Business Plan and focus on Growth and Development; Community Wellbeing and Financial Sustainability.

The strategic policies and priorities of the Council are directed by the Cabinet and implemented by the Leadership Team that comprises of a Chief Executive who is supported by eight senior officers, four of which are a shared service with Cannock Chase District Council. The purpose of leadership team is to drive the delivery of excellent community services to achieve Local and National priorities.

The Council employs approximately 245 full time equivalent staff who collectively have a diverse range of skills and specialisms. Rather than working as separate service areas, the organisation has moved to a more collaborative approach by matching skills and capacity to projects rather than allocating projects to functional teams.

1.3 Purpose

The Council provides both statutory and non-statutory services to a population in excess of 135,880 people. These services range from:

- Growing a healthy economy: Supporting the development of key infrastructure and projects and encouraging good design of settlements and individual buildings
- Providing an attractive and clean borough: Keeping our environments clean and
 protected through waste collection, recycling and keeping streets free of litter,
 including removal of abandoned vehicles and fly tipped waste and carrying out
 conservation and wildlife management at protected sites
- As responsible authority for crime and disorder: Working in partnership to keep the Borough safe, free from crime and anti-social behaviour, inspecting food and drink premises to make sure they are safe and hygienic and monitoring CCTV
- Supporting and promoting community wellbeing to all our residents: Working in partnership to promote healthy lifestyles through leisure provision and by providing and maintaining our green open spaces
- Growing our visitor economy by supporting arts and culture, events and festivals, and tourism
- Providing support to our most vulnerable residents who are experiencing issues of social deprivation such as homelessness, mental health and rural isolation
- Collecting council tax and business rates and helping people access financial support through housing benefit and council tax discounts
- Supporting residents to improve the homes and areas they live in by dealing efficiently with planning applications and providing building control
- Compiling and maintaining the electoral register and administering elections

These services are supported by a number of internal services such as communications; corporate business; customer services; human resources; Information technology, finance and legal services. The Council operates within a 'two-tier' local government structure so services such as education, social care, children's services, highways, libraries and trading standards are delivered by Staffordshire County Council. There are also 32 Parish Councils across the district which also deliver services to the community.

1.4 Corporate Business Plan

The Corporate Business Plan 2018 – 2021 sets out the strategic direction of the authority and details a shared vision for economic growth, community wellbeing and financial sustainability.

Our Vision for the next three years is:

A prosperous and attractive borough with strong communities.

This is supported by three corporate business objectives, which are:

- To deliver sustainable economic and housing growth to provide income and jobs.
- To improve the quality of life of local people by providing a safe, clean, attractive place
 to live and work and encouraging people to be engaged in developing strong
 communities that promote health and wellbeing.
- To be a well-run, financially sustainable and ambitious organisation, responsive to the needs of our customers and communities and focussed on delivering our objectives.

There are three comprehensive delivery plans in place that detail how the council will achieve outcomes against each of the business objectives. Performance against each of the delivery plans is monitored by the respective scrutiny committees. During 2019 the council declared a climate emergency and committed to reducing emissions from its own activities by 2040. A Climate Change and Green Recovery Strategy has been formulated and the refresh of the Corporate Business Plan will include a separate business objective in relation to this. The refresh of the business plan will also encompass covid recovery across all of the business objectives and the new business plan will be implemented in April 2021.

There are a number of existing partnerships in place that support the delivery of priorities for the Council such as The Constellation Partnership, Local Enterprise Partnership, Chamber of Commerce, Staffordshire Police, Clinical Commissioning Groups and Public Health. The Council will continue to capitalise on these and forge new partnerships over the next three years.

1.5 Risks and Opportunities

The funding to local authorities through the Revenue Support Grant and other budgets has been substantially reduced in recent years and was completely phased out for the financial year 2019/20. From this date the Council is dependent on the monies it raises from council tax, its share of business rates and income generated from a limited number of services. The Council will work to protect front-line services by reducing the cost of the services provided by cutting waste and looking for different ways to provide them.

Examples of these already implemented include the provision of Leisure and Culture Services in partnership with a not for profit trust, re-tendering the refuse collection service and sharing services with other authorities. We also share the Civic Centre with other organisations to reduce our costs, improve partnership working and make access to services easier for local people. Chargeable garden waste was also introduced from 1 January 2021.

We will continue to explore other avenues for income generation such as commercial opportunities and maximising our assets including the Civic Centre, in order to reduce the dependency on New Homes Bonus and to offset the likely impact of the reset of business rates growth achieved to date. In addition, we need to be as efficient and effective as possible and this will mean that as an authority we will need to look at our own ways of working.

The Council had identified a number of key strategic risks for the authority that related to the impact of the Covid pandemic, these included

- Council financial sustainability adversely affect in the short to medium term
- Economy of the Borough impacted limiting the ability to deliver the Economic Strategy for the Borough
- Councils key contractors remain sustainable and continue to provide value for money
- Council does not have sufficient officer capacity to deliver essential services, key projects and support work on recovery together.

The non Covid specific risks include Viability/funding of the Council, and capacity to deliver its Corporate Business Plan; Impact of Benefit Reform; Managing the change in Town Centres; maximising the economic benefit of H2 but minimising the Environmental Impact, failure to repel cyber attacks and failure to delver phase 2 of the Stone Leisure strategy.

In particular the key financial risk relates to the proposed change in local government funding from 2022/23. The Council have set a balanced budget up to 2021/22, based upon the current funding regime by using working balances. However the introduction of Fair Funding, that reflects a change in the methodology for determining the Council's relative needs and relative resources, and the introduction of 75% Business Rates Retention combined with a Reset of Business Rates Baselines, creates a great degree of uncertainty for the Council's funding in 2022/23 and beyond.

Nevertheless the resource opportunities provided by economic and housing growth – a key objective of the Councils Corporate Plan – remains a key part of the Council's Medium Term Budget Strategy.

1.6 Covid 19 Pandemic

The impact of COVID-19 continued during the 2020/21 financial year. The Council continued to focus on delivery of service whilst ensuring safety of staff and customers. The workforce worked from home in line with government advice where possible but ensuring that service delivery could be maintained for frontline services as well.

1.6.1 Covid 19 Grants

The major impact for 2020/21 on the Council was delivery of the Covid 19 grants from the Government to businesses.

The Council received a range of grants from Central Government in 2020/21 to support the overall response to the COVID-19 pandemic. The financial impact of these grants is included within the statement of accounts. The grants and Business Rates reliefs were administered by the Council in line with the guidance received from Central Government.

Following the receipts of a grant the Council had to determine whether in administering the grant it was acting as an agent or principal.

Where the Council was acting as an agent the following conditions applied

- It was acting as an intermediary between the recipient and the Government Department
- It did not have "control" of the grant conditions and there was no flexibility in determining the level of grant payable

Where the Council acted as principal, it was able to use its own discretion when allocating the amount of grant payable.

The first major grant round announced was the Small Business Grant Fund (SBGF) and Retail, Leisure and Hospitality Grant Fund (RLHGF). The grant details were issued in late March 2020 and the Council received £26.464 million to pay these grants on the 1 April 2020. As the grants sums payable were £0.10 million or £0.025 million for each eligible business with eligibility criteria specified by Government, the Council acted as an agent in administering these grants.

A further grant regime, the Discretionary Grant Fund was then introduced, within a maximum sum of £1.116 million. The Council determined eligibility for these grants and therefore acted as a principal for this source of funding. By the time the final grants were paid in October 2020, in total £25.916 million had been paid in SBGF and RLHGF to businesses. The balance of £1.664 million was returned to Central Government. The table below sets out the summary grant information.

	Final grant allocation	The Council acting as Agent	The Council acting as Principal	Expenditure as at 31 March 2021	Grant Remaining as at 31 March 2021
Grants	£000	£000	£000	£000	£000
Small Business Grant Fund -					
Retail, Leisure and Hospitality					
Grant Fund	24,800	24,800		24,800	-
Local Authority Discretionary Fund	1,116		1,116	1,116	
_	25,916	24,800	1,116	25,916	-

The Government then introduced a range of grants under the general heading of Local Restrictions Support Grant (LRSG), covering the period from August 2020 to 31 March 2021. In total the Council received £16.376 million in grant across the separate allocations. Each separate tranche of LRSG had its own eligibility criteria. All except one tranche of grant funding (the Christmas Support Payments for Wet Led Pubs) remained open for final payments beyond 31 March 2021.

The LRSG open was discretionary and for these the Council determined eligibility and therefore acted as principal. Funding for these grants totalled £0.126 million and there was no funding available at year end and in additional £0.072 million of Additional restrictions grant funding was used to supplement.

The other grants set out below did not have a discretionary element and for these the Council acted as the agent of Central Government. Funding for these grants totalled £16.250 million and at the year-end £5.479 million remained unspent. Given the status of these grants, the funds remaining at 31 March are included in the Councils Balance Sheet (Short Term Creditors).

Once all rounds of LRSG are finally closed there will be a reconciliation and remaining funds will be repaid to Central Government.

The table below summarises the LRSG allocation and expenditure in 2020/21.

		The	The		Grant	
		Council	Council	Expenditure	Remaining as	
	Final grant	acting as	acting as	as at 31	at 31 March	
	allocation	Agent	Principal	March 2021	2021	
Grants	£000	£000	£000	£000	£000	
Local Restrictions Open	126		126	198	- 72	
Local Restrictions Closed	9,729	9,729		6,401	3,328	
Closed Business Lockdown	6,444	6,444		4,300	2,144	
Wet Led Pubs	77	77		70	7	
	16,376	16,250	126	10,969	5,407	

In addition to the LRSG, the Government introduced a further discretionary grant scheme the Additional Restrictions Grant. The Council introduced specific eligibility criteria for grant support based on knowledge of the Stafford Borough Council economy and the local business community. During 2020/21, two rounds of grant were received totalling £3.965 million for which the Council acted as a principal.

By the year end £1.074 million had been spent (including the transfer to LRSG open) with £3.077 million being carried forward within the Council's Balance sheet (Short term creditors).

In addition to the business grant funding, the Council also received unringfenced general grants to support its COVID response totalling £3.731 million. These were

- Three tranches of general grant funding totalling £1.736 million
- Sales, fees and charges grant compensation of £1.175 million
- Local Tax Income Guarantee grant of £0.555 million
- New Burdens funding of £0.265 million to support the introduction of business grants payment arrangements, and the management of Council Tax and Business rate reliefs.

1.6.2 Ongoing Impact

There will still be considerable impact on the authority for 2021/22 as a result of Covid both in the continued administration of grant regimes and from a workforce perspective.

Looking ahead in terms of the financial figures there will continue to be monitoring of both the fees and charges receivable and expenditure as a result of Covid. This may also impact on the ability of the government to review and complete the overall review of local authority funding.

2. Financial Strategy and resource allocation

2.1 Overview of Portfolio Spending

The following pages provide a brief overview of the financial position of the Council for 2020/21, in terms of the Council's management accounting framework, rather than the statutory IFRS framework.

2.2 Revenue spending

The General Fund records all the day-to-day spending on Council services. The net cost of services contained within the General Fund are met from Council Tax and Central Government funds, including income derived from Business Rates payers

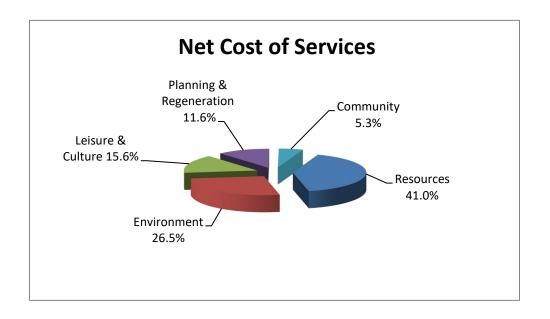
Business Rates provides a major source of income consisting of baseline funding (£2.824 million) and additional retained income in relation to growth generated since 2013/14 £1.983 million, together with Pool redistribution of £0.721 million. For 2020/21 there was also a local tax compensation payment in relation to Covid at 75% of losses, this amounted to £0.511 million. Budgeted Council Tax (56.8%) continues to represent the main funding source of the Council with a Band D Council Tax set at £159.27 for 2020/21 which was a 1.9% increase from the previous year

The Council's controllable net expenditure as reflected in its Portfolio budget for 2020/21 was £17.602 million. The actual spend was £0.957 million (-5.4 %) less than budgeted. The following table sets out the net revenue budget outturn of £13.838 million spend and financing compared with the budget set for the year of £13.532 million a variance of £0.306 million as a result of changes reserves and impact of covid on portfolio spending being less than anticipated since budget setting:

	Budget	Actual	Variation
	£'000	£'000	£'000
Portfolio Budgets	17,602	16,645	(957)
Investment income	(146)	(59)	87
Technical items	180	148	(32)
Reserves	2,390	3,587	1,197
Use of Government Grants - Main			
Stream	(3,368)	(3,058)	310
Use of Government Grants - Covid	(3,126)	(3,425)	(299)
Net Revenue Budget	13,532	13,838	306
Financed by:			
Demand on Collection Fund	(7,656)	(7,730)	(74)
Collection Fund Surplus	(238)	(238)	-
Business Rates Retention	(5,820)	(6,040)	(220)
Transfer to/(from) Working Balance	182	170	(12)
Total financing	(13,532)	(13,838)	(306)

The table above shows the budget anticipated net expenditure of £13.532 million, to be principally funded from Council Taxpayers (£7.656 million) and from Business Rates / Central Government funding (£5.820 million), resulting in a potential transfer to working balances of £0.182 million.

The graph below provides a simplified version of the Comprehensive Income and Expenditure Account which appears later in this booklet. The Comprehensive Income and Expenditure Account includes accounting items required under the Code of Practice but which do not affect the actual movement in the General Fund balance as shown in the outturn table on page 9 and therefore presents the same financial information but includes further accounting entries to comply with the Code. The statement is produced in line with the management reporting to Cabinet and Scrutiny (after the adjustments detailed in the Expenditure and Funding notes 6 and 7 to the accounts).



2.3 Financial performance against Budget in 2020/21

Portfolio expenditure was £0.957 million lower than the budget primarily as a result of additional income of £0.481 million and savings on controllable budgets including staffing variations of £0.476 million. The principal cost variations on each portfolio are as follows ((+) is an unfavourable variance (-) is a favourable variance):

Community

- Private Sector Housing additional income £8,000 (-), supplies and services costs £4.000 (-)
- Homelessness various £7,000 (-), Glover Street additional maintenance works £7,000 (+)

Environment

- Bereavement Services income from fees and charges was higher than expected by £149,000 (-), staffing savings £12,000 (-), partly offset by specific equipment requirements £18,000 (+)
- Waste & Recycling additional garden waste net income £46,000 (-), and staffing variations £44,000 (-) partly offset by additional net contract costs £22,000 (+)
- Regulatory Services staffing savings £118,000 (-), underspends on supplies and services and professional fees £37,000 (-)
- Dog Warden reduced collection cost £9,000 (-)
- Pest Control reduced income £15,000 (+)
- Other reduced net expenditure in relation to Streetscene £33,000 (-),

Leisure

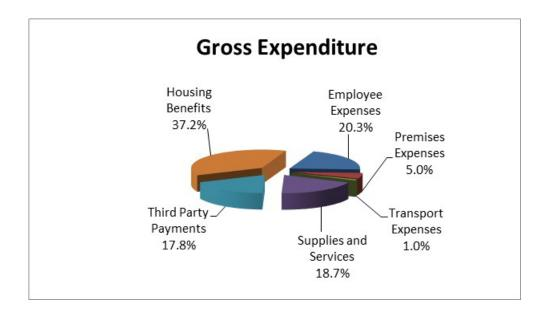
- Leisure Contract Reduced contribution to forecast deficit of Freedom Leisure arising from Lockdown Support and National Leisure Recovery Fund £327,000 (-)
- Leisure Strategy staffing Variations £33,000(-), other variances £8,000(-)
- Parks & Open Spaces Reduced income £17,000 (+), offset by Staffing variation £13,000 (-) and various underspends £29,000 (-)

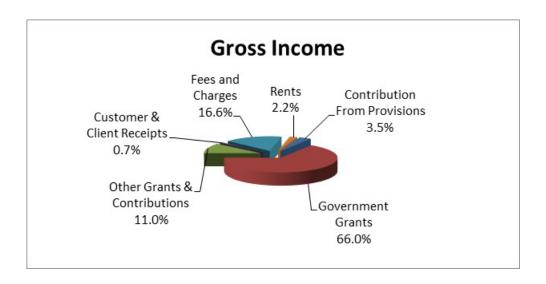
Planning and Regeneration

- Development Control reducing planning fee income of £39,000 (+)
- Parking reduced income £26,000 (+) offset by reduced utility costs etc £21,000 (-) and bank charges £18,000 (-)
- Management additional street naming income £18,000 (-) combined with staffing variations £33,000 (-) and reduction in costs £35,000 (-)
- Land Charges Local Searches additional search fee income of £13,000 (-) combined with reduction in costs of £16,000 (-)

Resources

- Public Buildings Lower than anticipated reduction in income £62,000(-), reduction in utilities £17,000 (-), General underspends £10,000(-)
- Revenues and Benefits net additional income of £47,000 (-), reduction in postages £29,000 (-) and Professional Fees £23,000 (-)
- Additional cost of Board & Lodgings borne by authority re rent allowances partly offset by increase in subsidy etc recovered £127,000 (+)
- Law and Administration staffing variations £33,000 (-), various underspends £44,000 (-)
- Corporate & Democratic core Increase in audit fees £24,000 (+)
- Items to be allocated corporate provision for staff turnover £ 51,000 (+), additional income £21,000 (+)
- Non distributed reduced pension act increases £19,000 (-)
- Corporate Business and Partnerships staffing variations £12,000 (-) and general underspends £13,000 (-)





2.4 Collection Fund

The overall amount of Council Tax required by the precepting authorities to be collected through the Council's Collection Fund was £77.134 million, with the Borough Council's element being £7.686 million and £1.169 million required by Parish Councils in the Borough.

The net position on the Collection Fund for the year was a surplus of £3.047 million. The overall position after taking account the balance brought forward in relation to previous years' surpluses, leaves a net deficit on the fund of £0.935 million at 31 March 2021 (of which £0.096 million relates to this Council).

The detailed Collection Fund accounts show the overall position for the year in relation not only to Council Tax but also to the collection of National Non Domestic Rates. 2020/21 was the eighth year of operation of the Business Rates Retention scheme. Business rates receipts were previously paid over in full to the government but are now shared between central government, the Council, Staffordshire County Council, Staffordshire Commissioner Fire and Rescue Service and the Stoke on Trent and Staffordshire Business Rates Pool.

A deficit of £24.363 million exists in relation to Business Rates as at 31 March 2021. However, the deficit primarily relates to the treatment of Section 31 Grants in relation to the business rates reliefs granted by the Government for Retail, Leisure, Hospitality and Nurseries. The Original Budget, and associated Government returns, did not take this into account and in accordance with Collection Fund regulations the original precepts payable cannot be amended until the following year. As a result of the Net Business Rates payable being reduced but payments to Precepting bodies remaining the same a Deficit has occurred The Section 31 Grant received to offset the deficit is accounted for outside the Collection Fund and forms part of the General Fund Revenue Budget.

The grants received in 2020-21 have therefore been transferred to a General Fund Earmarked Reserve and will be released in 2021-22 whereby in accordance with regulations the Deficit on the Collection Fund as at 31 March 2021 is recharged to the General Fund Account. The Council's share of the deficit at 31 March 21 is £9.745 million with grant income reserve set aside of £9.437 million.

However it should be noted that the residual deficit of £0.308 million is only notional. Business Rate collection fund accounts are based on figures estimated in January of each year prior to the start of the relevant financial year. The Comprehensive Income and Expenditure account reflects the actual position as at 31 March 2021 with a standard earmarked reserve existing that offsets the deficit set out in the Collection Fund Income and Expenditure account.

2.5 Reserves

The Council holds the following reserves:

• General Fund balance – the balance at 1 April 2020 was £1.226 million. An in year surplus of £0.169 million was transferred to working balance during the

year. The balance at 31 March 21 was £1.395 million and is in excess of the requirement identified to cover contingencies and emergencies of £0.395 million

Earmarked Reserves – In addition to the General Fund balance the Council maintains earmarked reserves that are held for specific purposes. They are provided to meet future and known commitments, support the budget in the future and, in some cases, to spread expenditure over a number of years. At 1 April 2020, earmarked reserves stood at £18.994 million and increased to £33.985 million at 31 March 2021. The main increase was in relation to the section 31 grants for Business rates of £9.437 million.

2.6 Pensions

Councils are required to account for pension costs to show any deficit, or surplus, on the Pension Fund in the balance sheet. The fund is administered by Staffordshire County Council and the actuarial valuation at 31 March 2021 showed the Council's share of the fund to be a deficit of £54.114 million (an increase of £8.014 million). The fund deficit has no impact on the level of Council Tax. The remaining deficit on the scheme will be made good by increased contributions over the remaining working life of employees as assessed by the scheme actuary.

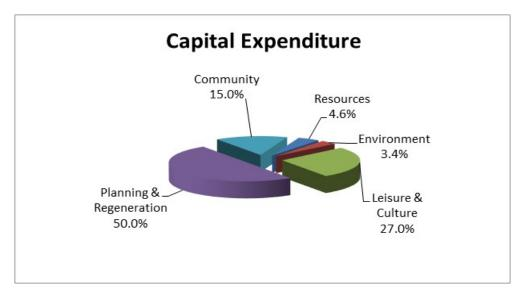
Although the Council has outsourced its Leisure services it remains liable for the pension deficit in respect of the transferred employees as it is operating on a pass through pension agreement. As such the pension figures include the Freedom leisure contributions. In accordance with the pass through arrangement the contributions from Freedom are more than expected to cover the liability arising.

2.7 Capital Expenditure

The Council approves the Capital Programme for the financial year as part of the budget process. The capital programme, the amount that can be spent, is effectively constrained by the amount of capital resources available to the Council however subject to a valid business case the Council can increase such resources by prudential borrowing.

Many of the schemes within the Capital Programme take some time to develop and implement, the detailed programme can experience many changes. Considerable variation can therefore arise over the 18 month period from the time the Capital Programme for the financial year is initially considered, right through to the end of March of the relevant year.

The Council spent £5.004 million on capital projects in 2020/21 which was £0.638 million less than the budget of £5.642 million. The main reason for the difference in 2020/21 is scheme slippage where the scheme will proceed later than planned and the expenditure will occur in a future year.

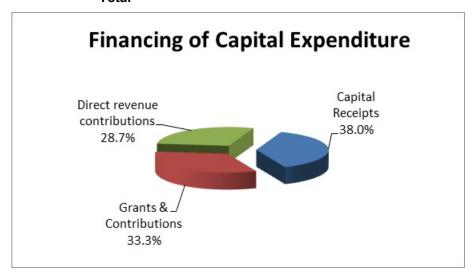


The major items of capital spend in the year were:

- £2,500,000 on Stafford Western Access Route
- £942,360 on Victoria Park Refurbishment.
- £680,450 on the provision of grants for disabled adaptations in homes;
- £407,340 on Holmcroft Leisure Facilities
- £175,000 on Financial management system

The capital programme of £5.004 million was financed in the following way:

	£'000
Capital receipts	1,899
Capital grants and contributions	1,667
Direct revenue contributions	1,438
Total	5,004



2.8 Treasury Management

During most of 2020/21 investment decisions were driven by cash flow considerations and funds placed in Money Market Funds for easy access. However opportunities were also taken to place funds in higher interest bearing investments when cash flow requirements would allow. The average investment balance in 2020/21 was £47.8 million (£45.0 million in 2019/20). Interest receipts totalled £0.059 million in 2020/21, down by £0.305 million from £0.364 million in 2019/20, reflecting lower interest rates.

3. The Council's Performance 2020 - 2021

Performance for 2020/21 has been measured against the council's business objectives in the following areas:

- To deliver sustainable economic and housing growth to provide income and jobs
- To improve the quality of life of local people by providing a safe, clean, attractive place to live and work and encouraging people to be engaged in developing strong communities that promotes health and wellbeing
- To be a well run, financially stable and ambitious organisation, responsive to the needs of our customers and communities and focussed on delivering our objectives.

How well did we do?

To deliver sustainable economic and housing growth to provide income and jobs	Progress made
Facilitate the delivery of 500 new homes in the borough per year with 210 being affordable homes	 600 new homes and 185 affordable homes Processed 94.8% of major applications and 96.1% of non-major applications on time
Deliver key projects and infrastructure proposals that will promote economic growth and investment for the Borough	 Built Stone Leisure Centre Successfully attained funding of £750k government funding to develop the proposal for the Meecebrook Garden Community Appointed consultants to help develop and deliver the masterplan for Stafford Station Gateway Awarded £14.3m from Future High Streets Fund to support economic growth and sustainability in our high streets
Work in partnership to generate economic and sustainable growth	 Formed a new economic growth partnership and developed a multi-agency economic growth strategy Developed a Visitor Economy Recovery Plan Supported the development of the Stafford Western Access Road
Develop a new Local Plan	 We are currently working on developing the new Local Plan and have consulted on the issues and options. £150k feasibility grant awarded from Highways England for a project that will reconnect people and communities with green spaces and watercourses in their local area (Stafford Brooks Project). Continued to monitor HS2 construction works to ensure that any adverse environmental effects are mitigated.

2. To improve the quality of life of local people by providing a safe, clean, attractive place to live and work and encouraging people to be engaged in developing strong communities that promotes health and wellbeing	Progress made
Investigate enviro-crime complaints within 72hrs of receipt	Investigated 94% of envirocrime complaints within 72 hrs of receipt.
Encourage households to increase recycling and minimise residual waste	 Collected an average of 113kgs of residual household waste and sent 51.5% of household waste for recycling, reuse and composting per quarter. Introduced a new blue bag recycling scheme that resulted in improvements in the quality and quantity of paper and carboard recycled and reduced contamination rates from 15% to 8%.
Invest in in the refurbishment of Victoria Park and play areas in the Borough	Completed the £2.5 million-pound Heritage Lottery Fund refurbishment of Victoria Park and the £380,000 in Charnley Road Play Area
Deliver the first phase of the Stone Leisure Project	Completed the £9 million-pound Stone Leisure Centre and built a new Girl Guide Headquarters
Encourage volunteering to assist with the health and wellbeing of our communities	 Implemented a successful annual Community Awards Supported the voluntary sector in Stafford Borough with the provision of £413k worth of grants and donations Implemented and managed a Community HUB in response to Covid-19 that provided support to in excess of 7000 residents
Provide support for homelessness and rough sleeping	 Implemented the provisions in the new Homeless Reduction Act and have reduced rough sleeping in the Borough and adopted a Homelessness and Rough Sleeper Strategy Adopted and implemented an Empty Homes Strategy Implemented 'Everyone In' scheme in response to Covid-19
Work in partnership to reduce crime and antisocial behaviour	Utilised £72,060 Locality Deal Fund to organisations supporting priorities of mental health, drugs and alcohol; anti-social behaviour, domestic abuse and hate crime

3.To be a well-run, financially sustainable and ambitious organisation, responsive to the needs of our customers and communities and focussed on delivering our objectives	Progress made
Use our resources in the most effective and efficient way to maximise income and reduce costs	 Consistently delivered a balanced budget Spent £2.894 million on capital projects in 2019/20 that supported the delivery of improvements to Charnley Road Destination Park, Victoria Park and Stone Leisure Centre Facilitated 70% of the workforce to work from home Implemented a comprehensive induction programme for members to support them in their roles as community champions
Introduce additional ways for our customers to access our services	 Implemented a new telephony system Implemented a comprehensive communications strategy Maintained consistently good levels of customer satisfaction with our contact centre
Ensure those services provided on behalf of the Council by other organisations have effective contract management and procurement process in place	 Reviewed all existing Council Contracts Implemented a contract framework

4 Future Outlook and issues facing the Council

4.1 Planned future developments

The Council is at the heart of future development with its area either as a direct provider or acting as a facilitator with its private and public sector partners. The borough has seen unprecedented growth and recent figures show around £2 billion has been invested in, or planned for, the area. More than three thousand jobs have been created and hundreds of new homes have been built each year. There has been a £2.5 million investment at Victoria Park, £380 in Charnley Road Play Area and £62 million in the Stafford Western Access Road.

4.2 Future investments

This level of growth is set to continue with work already underway for the district identified by lead partner:

Council

• £14.3m of Future High Streets Fund investment supported by further investment from the Borough and County Councils creating a total pot of over £21 million.

Private Sector

- Shire Hall Repurposing £1.6m Getting Building Funding was awarded to the County Council to enable conversion of the iconic Shire Hall into a central business hub which gained planning permission in July. Works are scheduled for completion by March 2022.
- Wren House, Stafford and Rural Homes £3.96m of funding from Homes England has enabled development of Wren House on the former County Council Riverway site. Wren House apartments are available for affordable rent for people aged 55-plus.

4.3 Stafford Station Gateway

Stafford will be a HS2 station and the Borough Council, in partnership with the County Council has developed a draft detailed masterplan for the mixed-use Gateway scheme which was reported to Cabinet in July ahead of public consultation in the Autumn which will share the latest plans for the site. Redevelopment of this land adjacent to Stafford Railway Station will bring the best quality commercial and residential development to the heart of Stafford.

4.4 Financially sustainable

The Council approved its three year budget to 2023/24 in January 2021 however like all other authorities a great deal of uncertainty exists post 2020/21 pre COVID -19. The Council continues to progress the areas within its direct control with a balanced budget set for 2021/22. For 2022/23 and 2023/24 there is a shortfall in budget based upon the estimation of what any new financial regime may look like as the key review into the Local Government Finance Regime has now been delayed to 2022/23. Reserves do exist to mitigate some of the estimated impacts but these can only be used on a one off basis. The existing settlement only relates to 2021/22 as it was envisaged any new scheme would be operational from 2022/23 and details of the regime for 2022/23 are still awaited. The risks in relation to such funding are detailed below.

• Central government funding – The government has made considerable cuts in public spending. Austerity measures will inevitably lead to the Council being under continuing pressure to deliver significant budget savings going forward. 2020/21 onwards will see the Council's Government funding streams being limited to New Homes Bonus/ (replacement housing incentive scheme) and Business Rates and each contains a material volatility element reflecting the prevailing economic climate Retained Business Rates represents the only funding stream with a minimum level of funding guaranteed with our current level of income above that being at risk. There is also risks in relation to any potential impacts of the COVID pandemic on future funding.

New Homes Bonus -The council will receive £2.3 million of grant in 2021/22. Allocations are based upon a 4 year rolling programme and are potentially subject to peaks and troughs. However the actual number of new properties being built in the Borough is on an upward projection and hence if the current scheme remains the council would at worst maintain the current level of income. The Technical Consultation on the latest Local Government Settlement indicated that the government intended to amend the New Homes Bonus Scheme post 2021-22. The consultation stated that the scheme would be amended to be more effective in incentivizing housing growth with as an example, using the Housing Delivery Test results, to reward delivery or incentivizing plans that meet or exceed local housing need. The Council awaits consultation on the changes and in particular how the payments of the current four year entitlement to NHB generated in a particular year (legacy payments) are to be dealt with.

Based upon the uncertain nature of this funding stream and in order to promote sustainability, future budgets only reflect the entitlement based upon existing legacy commitments.

- Business Rates Retention Scheme 2021/22 was the eight year of the new regime for collecting National Non Domestic Rates (NNDR). Income being shared between central government, the Council, Staffordshire County Council, Staffordshire Commissioner Fire and Rescue Service and the Stoke on Trent and Staffordshire Business Rates Pool. The Business rates regime carries the following financial risks for the Council:
 - Failure to collect business rates income in accordance with the "Start-Up" funding assessment;
 - o Failure to collect business rates billed;
 - o Reduced business rates collectable as a result of appeals.
 - Delays in new developments

Nevertheless the Council has seen its income from business rates, reflecting the new developments, within its area, increase year on year.

This in itself creates a material future risk to the council. Although the Tax base for the Council will continue to grow the introduction of a revised regime is now planned for 2022/23.

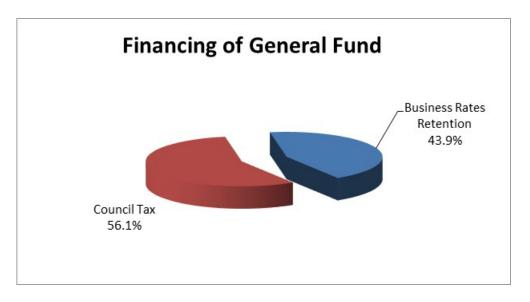
The actual baseline or minimum level of business rates will be reassessed based upon a fair funding review and its distribution is likely to change between the two tiers of local government in county areas.

The biggest risk however is in relation to the planned Reset of growth achieved to date. Three potential options exist in relation to the basis of the reset, notably No Reset (All growth retained); Full Reset (No growth retained) or Partial Reset (Proportion of growth retained) with the growth not retained being redistributed across the local government sector.

At present the level of growth retained by the Council is some £3.1 million and hence the reset methodology used together with any transitional arrangements will be a key element in determining this council's medium term financial sustainability.

As part of its financial planning the Council also identifies its key financial risks in relation to its own income and expenditure to ensure they are taken into account when considering the budget. Some of the key issues facing the Council in the future are:

- Income levels a number of main income streams are subject to demand, in particular parking, bereavement services and planning. The Council has limited means to address issues of demand however income is an area that receives particular budget monitoring attention with new or diverse forms of income being explored
- Interest rates the on-going period of low interest rates has impacted on investment returns. Any overall decrease in rates will reduce income. An increase or decrease in interest rates of 0.25% changes investment income by about £120,000.
- Pension's costs the Council continues to face the pressure of the rising costs of pension's provision with costs increasing by 2% per annum.



It is not possible at this stage to determine the long term impact of COVID 19 on the financial sustainability of the Council.

The Council is currently experiencing a direct impact in terms of business rates collection and general income losses. The magnitude and duration of such losses is difficult to forecast and various scenarios will continue to be developed to determine any fundamental changes the Council will need to ensure financial sustainability.

5 Explanation of Financial Statements

The Accounts and Audit Regulations 2015 require the Council to produce a Statement of Accounts for each financial year. These statements contain a number of different elements which are explained below:

5.1 Statements to the Accounts

Statement of Responsibilities for the Statement of Accounts sets out the respective responsibilities of the Council and the Chief Finance Officer (Head of Finance)

Auditors report gives the auditor's opinion of the financial statements and of the council's arrangements for securing economy, efficiency and effectiveness in the use of resources,

5.2 Core Financial Statements

Comprehensive Income and Expenditure Statement – This shows the cost of providing services in the year in accordance with International Financial Reporting Standards, rather than the amount funded from Council Tax and other government grants. The amount funded from Council Tax and grants differ from this by a series of adjustments made in accordance with regulations. These adjustments are made in the Movement in Reserves Statement.

Movement in Reserves Statement - This statement provides a summary of the changes that have taken place in the Council's reserves over the financial year by analysing the increase or decrease. Reserves are divided into 'Usable' that can be invested in capital projects or service improvements, and 'Unusable' which must be set aside for specific purposes and cannot be used to fund expenditure.

Balance Sheet – shows the value of the Council's assets and liabilities at the Balance Sheet date. These are matched by reserves which are split into two categories, Usable and Unusable reserves. Unusable reserves are not available to support services and are in the main used to hold unrealised gains and losses, where the actual gain or loss will only become available once another event has occurred. For example, the Revaluation Reserve for Non-Current assets will only become available if the asset is sold and the full value of the asset realised.

Cash Flow Statement – shows the changes in the Council's cash and cash equivalents during the reporting period. The statement shows how Council generates and uses cash and cash

equivalents by classifying cash flows as operating, investing and financing activities. The amount of net cash flows arising from operating activities is a key indicator of the extent to which the operations of the Council are funded by way of taxation and grant income, or by the recipient of services provided. Investing activities represent the extent to which cash outflows have been made for resources which are intended to contribute to the Council's future service delivery. Cashflows arising from financing activities are useful when predicting claims on future cashflows to the Council by providers of capital, i.e. borrowing.

5.3 Supplementary Statements

Collection Fund - is an agents' statement that reflects the statutory obligation of billing authorities to maintain a separate Collection Fund. The statement shows the transactions of the billing authority in relation to the collection from taxpayers of Council Tax and Business Rates (Non-Domestic Rates (NDR)) and its distribution to precepting bodies.

5.4 Notes to the Accounts

Expenditure & Funding Analysis - This is an additional note which was required with effect from the 2016/17 accounts and shows the expenditure and income which is reported to management as part of the final accounts outturn and scrutiny reports. It then seeks to demonstrate the adjustments which are made to comply with International Financial Standards to arrive at the figures reported within the Comprehensive Income and Expenditure Statement (these are analysed in more detail in note 7 to the accounts).

Glossary - This provides an explanation of the technical terms contained within the statement of accounts.

5.5 Main Changes to the Core Statements and Significant Transactions in 2020/21

There were no major changes to the statements for 2020/21. This was partly due to the requirement to prepare for changes to IFRS 16 Leasing, Due to the COVID pandemic implementation of this standard has been deferred to the 1 April 2022.

Comprehensive Income and Expenditure Account (page 25)

- The net cost of services shows an increase of £5.162 million. This principally relates to changes in capital transactions, partly offset by addition pension fund contributions although further details are included within note 5 to the accounts.
- There is a deficit on revaluation of Property, Plant and Equipment of £0.996 million reflecting asset valuations
- There is an actuarial loss of £10.432 million which is primarily due to changes in the financial assumptions pension, salary and discount rates used to value the pension fund assets offset by the return on plan assets.
- Financing and Investment Income show an increase of £1.434 million. This primarily relates to changes in the fair value of investment properties of £0.960 million as a result of asset valuations. There is also a loss on trading accounts of £0.677 million £0.576 million of this reflecting capital transactions.
- Other operating expenditure has reduced by £1.985 million, £2.105 million reflecting gains / losses on disposal of fixed assets year on year

Balance Sheet (page 28)

- Property, plant and equipment have reduced by £4.280 million, £6.078 million reflecting asset valuations and depreciation, partly offset by additions of £1.8 million.
- Short term investments have reduced by £1.040 million reflecting year end holdings.
- Short term debtors have increased by £4.115 million relating to increase in government debtors (£1.640 million) relating to housing benefit subsidy £0.868 million and sales, fees and charges grants £0.519 million. Local taxation NNDR debtors have also increased by £1.867 million reflecting the year end position on the collection fund
- Cash and cash equivalents have increased by £4.513 million which reflects the year end holdings of money market and call account funds.
- Short term creditors have increased by £5.166 million, this principally reflects an increase in central government creditors of £8.962 million relating to receipts in advance changes of £6.2 million in relation to covid grant funding and government business rates year end position of £2.9 million. This has been offset by a reduction in Local taxation Council Tax and NNDR of £4.925 million reflecting the year end position on the Collection Fund.
- The pension fund liability increased from £46.100 million to £54.114 million, an increase of £8.014 million which is largely due to the changes in financial assumptions on discount, pension interest rates. The discounts, salary and pension rates assumptions are determined by the Actuary and represent the market conditions at the reporting date.
- Usable reserves have increased overall by £14.892 million primarily due to increases in Earmarked Reserves of £14.992 million. The main increase was in relation to the Business rates reserve of £9.746 million, this increase relates to Section 31 grant which has been paid as a result of the business rate reliefs granted by the Government for Retail, Hospitality and Nurseries. Due to the business rates rules this will be applied in 2021/22 to the collection fund to reduce the deficit shown. There has also been a planned contribution of £1.728 million to a business rates reserve to mitigate the impact of any business rates reset.
- Unusable reserves have reduced by £25.216 million, this primarily relates to changes in the Pensions reserve which has reduced by £11.345 million reflecting changes in financial assumptions discount and pension interest rates. There is a difference of £3.331 million between this figure and the pension liability reflecting the pension prepayment. Collection fund adjustment account NNDR has increased by £9.956 million reflecting the year end position.

Cash Flow Statement (page 29)

• There is an overall increase of £4.513 million in cash and cash equivalents at the end of the reporting period, primarily due to movement in short term investments and cash and cash equivalents £5.513 million.

CERTIFICATION OF ACCOUNTS STATEMENT OF RESPONSIBILITIES FOR THE STATEMENT OF ACCOUNTS

The Council's Responsibilities

The Council is required to:

- make arrangements for the proper administration of its financial affairs and to secure that one
 of its officers has the responsibility for the administration of those affairs. In this Council, that
 officer is the Head of Finance with S151 responsibilities;
- manage its affairs to secure economic, efficient and effective use of resources and safeguard its assets;
- approve the Statement of Accounts.

The Head of Finance with S151 Responsibilities

The Head of Finance is responsible for the preparation of the Council's Statement of Accounts in accordance with proper practices as set out in the CIPFA/LASAAC Code of Practice on Local Authority Accounting in the United Kingdom ("The Code of Practice").

In preparing this Statement of Accounts, the Head of Finance has:

- selected suitable accounting policies and then applied them consistently;
- made judgements and estimates that were reasonable and prudent;
- complied with the Code of Practice.

The Head of Finance has also:

kept proper accounting records which were up to date;

Councillor A M Loughran - Chairman of the Audit and Accounts Committee

• taken reasonable steps for the prevention and detection of fraud and other irregularities.

I certify that this Statement of Accounts gives a true and fair view of the financial position of the Council

Certification by Head of Finance

at the reporting date and or its income and expenditure for the year ended 51 March 2021.							
T Willis	Date	05/04/2022					
T Willis CPFA - Interim Head of Finance							
* this certificate replaces the previous version signed on the 22 February 2022.							
Certification by the Chairman of the Accounts and Audit Committee							
I certify that the Statement of Accounts relating to the year ended 31 March 2021 was considered and approved by the Audit and Accounts Committee of the Council on 21 April 2022.							
	Date						

signed original held in Finance

This page is intentionally left blank

COMPREHENSIVE INCOME AND EXPENDITURE ACCOUNT

This statement shows the accounting cost in the year of providing services in accordance with generally accepted accounting practices, rather than the amount to be funded from taxation. Authorities raise taxation to cover expenditure in accordance with statutory requirements; this may be different from the accounting cost. The taxation position is shown in both the Expenditure and Funding Analysis and the Movement in Reserves Statement.

	2019/2020				2020/21	
Gross	Gross	Net		Gross	Gross	Net
Expend	Income	Expend		Expend	Income	Expend
£000	£000	£000		£000	£000	£000
2,163	(526)	1,637	•	2,844	(1,197)	1,647
10,148	(4,676)		Environment Portfolio	10,039	(5,368)	4,671
3,345	(115)	3,230	Leisure Portfolio	4,979	(74)	4,905
4,508	(3,648)	860	Planning and Regeneration Portfolio	7,070	(2,574)	4,496
30,147	(24,232)	5,915	Resources Portfolio	28,583	(22,349)	6,234
50,311	(33,197)	17,114		53,515	(31,562)	21,953
756	(881)	(125)	Hosted	1,070	(872)	198
51,067	(34,078)	16,989	Cost of Services	54,585	(32,434)	22,151
	, ,				,	
		2,148	Other operating expenditure (Note 13)			163
			Financing and investment income			1,663
			and expenditure (Note 14)			,
		(25.995)	Taxation and non-specific grant income (Note 15)			(25,082)
	•		(Surplus) / Deficit on Provision of Services		=	(1,105)
		(-,,	((-,,
		(2.116)	(Surplus) or deficit on revaluation of Property,			996
		(=,)	Plant and Equipment assets (Note 28)			
		(12 013)	Remeasurement of the net defined benefit liability /			10,432
		(12,010)	asset (Note 28)			10,402
	,	(14 120)	Other Comprehensive Income and Expenditure		-	11,428
		(14,129)	Other Comprehensive income and Expenditure			11,420
		(20 758)	Total Comprehensive Income and Expenditure		-	10,323
		(20,730)	Total Comprehensive income and Expenditure		_	10,323

MOVEMENT IN RESERVES STATEMENT

This statement shows the movement in the year on the different reserves held by the Council, analysed into 'usable reserves' (i.e. those that can be applied to fund expenditure or reduce local taxation) and other 'unusable reserves'. The Statement shows how the movements in year of the Council's reserves are broken down between gains and losses incurred in accordance with generally accepted accounting practices and the statutory adjustments required to return to the amounts chargeable to council tax for the year. The Net Increase/Decrease line shows the statutory General Fund Balance movements in the year following those adjustments.

The balance at 31 March for Usable Reserves represents the amount available for use in the delivery of services.

	ന്ന General Fund O Balance	Earmarked © General Fund O Reserves	Capital © Receipts O Reserve	င်္တ Capital Grants O Unapplied	స్టి Total usable O Reserves	# Unusable O Reserves	က္တီ Total Council ဝ Reserves
Balance at 31 March 2020	(1,226)	(18,994)	(2,242)	(2,616)	(25,078)	(7,557)	(32,635)
Other Transfers (Note 12)	-	-	-	-	-	-	-
Movement in reserves during 2020/21 (Surplus)/deficit on the provision of services Other Comprehensive Income and Expenditure	(1,105) -	-	-	-	(1,105) -	- 11,428	(1,105) 11,428
Total Comprehensive Income and Expenditure	(1,105)	-	-	-	(1,105)	11,428	10,323
Adjustments between accounting basis & funding basis under regulations (Note 11)	(14,055)	-	843	(575)	(13,787)	13,787	-
Net (Increase)/Decrease before Transfer to Earmarked Reserves	(15,160)	-	843	(575)	(14,892)	25,215	10,323
Transfers to/from Earmarked Reserves (Note 12)	14,991	(14,991)	-	-	-	-	-
(Increase)/Decrease in 2019/20	(169)	(14,991)	843	(575)	(14,892)	25,215	10,323
Balance at 31 March 2021	(1,395)	(33,985)	(1,399)	(3,191)	(39,970)	17,658	(22,312)

The Total General Fund balance at 31 March 2021 is £35.380 million, comprising working balance of £1.395 million and earmarked reserves of £33.985 million.

	స్తి General Fund O Balance	Earmarked © General Fund O Reserves	Capital B Receipts O Reserve	ద్ది Capital Grants Θ Unapplied	స్తి Total usable o Reserves	# Unusable O Reserves	# Total Council O Reserves
Balance at 31 March 2019	(1,313)	(12,058)	(2,696)	(1,838)	(17,905)	6,028	(11,877)
Other Transfers (Note 12)	169	(169)	-	-	-	-	-
Movement in reserves during 2019/20 (Surplus)/deficit on the provision of services Other Comprehensive Income and Expenditure	(6,629)	-	-	-	(6,629) -	- (14,129)	(6,629) (14,129)
Total Comprehensive Income and Expenditure	(6,629)	-	-	-	(6,629)	(14,129)	(20,758)
Adjustments between accounting basis & funding basis under regulations (Note 11)	(220)	-	454	(778)	(544)	544	-
Net (Increase)/Decrease before Transfer to Earmarked Reserves	(6,849)	-	454	(778)	(7,173)	(13,585)	(20,758)
Transfers to/from Earmarked Reserves (Note 12)	6,767	(6,767)	-	-	-	-	-
(Increase)/Decrease in 2019/20	(82)	(6,767)	454	(778)	(7,173)	(13,585)	(20,758)
Balance at 31 March 2019	(1,226)	(18,994)	(2,242)	(2,616)	(25,078)	(7,557)	(32,635)

The Total General Fund balance at 31 March 2020 is £20.220 million, comprising working balance of £1.226 million and earmarked reserves of £18.994 million.

BALANCE SHEET

The Balance Sheet shows the value as at 31 March 2021 of the assets and liabilities recognised by the Council. The net assets of the Council (assets less liabilities) are matched by the reserves held by the Council. Reserves are reported in two categories:

The first category of reserves are Usable Reserves, i.e. those reserves that the Council may use to provide services, subject to the need to maintain a prudent level of reserves and any statutory limitations on their use (for example the Capital Receipts Reserve that may only be used to fund capital expenditure or repay debt).

The second category of reserves is those that the Council is not able to use to provide services. This category of reserves includes reserves that hold unrealised gains and losses (for example Revaluation Reserve), where amounts would only become available to provide services if the assets are sold; and reserves that hold timing differences shown in the Movement in Reserves Statement line 'Adjustments between accounting basis and funding basis under regulations'.

31 March 2020 £000		Notes	31 March 2021 £000
2000		110100	2000
55,165	Property, Plant & Equipment	16	50,885
	Heritage Assets	17	610
	Investment Properties	18	2,635
20	Intangible Assets	19	18
102	Long Term Debtors	20	102
58,443	Long Term Assets		54,250
15,043	Short Term Investments	20	14,003
31	Inventories	21	21
2,899	Short Term Debtors	22	7,014
23,571	Cash and Cash Equivalents	23	28,084
41,544	Current Assets		49,122
(12,547)	Short Term Creditors	25	(17,713)
	Provisions	26	-
	Grants Receipts in Advance-Revenue	37	(1,415)
(13,682)	Current Liabilities		(19,128)
(20)	Long Term Creditors	20	(17)
(2,693)	Provisions	26	(3,170)
	Other Long Term Liabilities		
, ,	Pensions	43	(54,114)
(, ,	Finance Leases	40	(1,788)
	Grants Receipts in Advance-Capital	37	(2,842)
(53,670)	Long Term Liabilities		(61,931)
32,635	Net Assets		22,313
(25,078)	Usable Reserves	27	(39,970)
(7,557)	Unusable Reserves	28	17,657
(32,635)	Total Reserves		(22,313)

These financial statements replace the unaudited financial statements confirmed by Chief Accountant on 24 September 2021.

CASH FLOW STATEMENT

The Cash Flow Statement shows the changes in cash and cash equivalents of the Council during the reporting period. The statement shows how the Council generates and uses cash and cash equivalents by classifying cash flows as operating, investing and financing activities. The amount of net cash flows arising from operating activities is a key indicator of the extent to which the operations of the Council are funded by way of taxation and grant income or from the recipients of services provided by the Council. Investing activities represent the extent to which cash outflows have been made for resources which are intended to contribute to the Council's future service delivery. Cash flows arising from financing activities are useful in predicting claims on future cash flows by providers of capital (i.e. borrowing) to the Council.

2019/20 £000		2020/21 £000
(6,629)	Net (surplus) or deficit on the provision of services	(1,105)
(6,174)	Adjustments to net surplus or deficit on the provision of services for non-cash movements (Note 29)	(8,847)
2,472	Adjustments for items included in the net surplus or deficit on the provision of services that are investing and financing activities (Note 29)	3,297
(10,331)	Net cash flows from Operating Activities	(6,655)
2,283	Investing Activities (Note 30)	(2,670)
1,831	Financing Activities (Note 31)	4,812
(6,217)	Net (increase) / decrease in cash and cash equivalents	(4,513)
17,354	Cash and cash equivalents at the beginning of the reporting period	23,571
23,571	Cash and cash equivalents at the end of the reporting period (Note 23)	28,084

NOTES TO THE ACCOUNTS

1. Accounting Policies

(i) General Principles

The Statement of Accounts summarises the Council's transactions for the 2020/21 financial year and its position at the year end of 31 March 2021. The Council is required to prepare an Annual Statement of Accounts by the Accounts and Audit Regulations 2015, which is required to be prepared in accordance with proper accounting practices. These practices under Section 21 of the 2003 Act primarily comprise the Code of Practice on Local Authority Accounting in the United Kingdom 2019/20, supported by International Financial Reporting Standards (IFRS) and statutory guidance issued under Section 12 of the 2003 Act.

In compiling the disclosure notes, the Council has given due regard to materiality and therefore detailed disclosures are not given for items below £50,000 unless there is a statutory override. The general principle used for rounding is to the nearest £000's.

The accounting convention adopted in the Statement of Accounts is principally historical cost, modified by the revaluation of certain categories of non-current assets and financial instruments.

The accounts have been prepared on a going concern basis.

(ii) Accruals of Income and Expenditure

Activity is accounted for in the year that it takes place, not simply when cash payments are made or received. The Council operates a de minimus for accruals of £2,000. In particular:

- Revenue from contracts with service recipients, whether for services or the provision of goods, is recognised
 when (or as) the goods or services are transferred to the service recipient in accordance with the performance
 obligations of the contract.
- Supplies are recorded as expenditure when they are consumed where there is a gap between the date supplies are received and their consumption, they are carried as inventories on the Balance Sheet.
- Expenses in relation to services received (including services provided by employees) are recorded as expenditure when the services are received rather than when payments are made.
- Interest receivable on investments or payable on borrowings is accounted for respectively as income and expenditure on the basis of the effective interest rate for the relevant financial instrument rather than the cash flows fixed or determined by the contract.
- Where revenue and expenditure have been recognised but cash has not been received or paid, a debtor or creditor for the relevant amount is recorded in the Balance Sheet. Where debts may not be settled the balance of debtors is written down and a charge made to revenue for the income that might not be collected.

(iii) Cash and Cash Equivalents

Cash is represented by cash in hand and deposits with financial institutions repayable without penalty on notice of not more than 24 hours. Cash equivalents are investments that mature in three months or less from the date of acquisition and that are readily convertible to known amounts of cash with insignificant risk of change in value.

In the Cash Flow Statement, cash and cash equivalents are shown net of bank overdrafts that are repayable on demand and form an integral part of the Council's cash management.

(iv) Prior Period Adjustments, Changes in Accounting Policies and Estimates and Errors

Prior period adjustments may arise as a result of a change in accounting policies or to correct a material error. Changes in accounting estimates are accounted for prospectively, i.e. in the current and future year affected by the change and do not give rise to a prior period adjustment.

Changes in accounting policies are only made when required by proper accounting practices or the change provides more reliable or relevant information about the effect of transactions, other events and conditions on the Council's financial performance. Where a change is made, it is applied retrospectively (unless stated otherwise) by adjusting opening balances and comparative amounts for the prior period as if the new policy had always been applied.

Material errors discovered in prior period figures are corrected retrospectively by amending opening balances and comparative amounts for the prior period.

(v) Charges to Revenue for Non-Current Assets

Services, support services and trading accounts are debited with the following amounts to record the cost of holding property, plant and equipment during the year:

- depreciation attributable to the assets used by the relevant service
- revaluation and impairment losses on assets used by the service where there are no accumulated gains in the Revaluation Reserve against which the losses can be written off
- amortisation of intangible assets attributable to the service.

The Council is not required to raise council tax to fund depreciation, revaluation and impairment losses or amortisations. However, it is required to make an annual contribution from revenue towards the reduction in its overall borrowing requirement equal to an amount calculated on a prudent basis determined by the Council in accordance with statutory guidance.

Depreciation, revaluation and impairment losses and amortisations are therefore replaced by the contribution in the General Fund Balance Minimum Revenue Provision (MRP), by way of an adjusting transaction with the Capital Adjustment Account in the Movement in Reserves Statement for the difference between the two.

(vi) Employee Benefits

Benefits Payable During Employment

Short-term employee benefits are those due to be settled within 12 months of the year-end. They include such benefits as wages and salaries, paid annual leave and paid sick leave, bonuses and non-monetary benefits (e.g. leased cars) for current employees are recognised as an expense for services in the year in which employees render the service to the Council. An accrual is made for the cost of holiday entitlements (or any form of leave, for example, time off in lieu) earned by employees but not taken before the year-end which employees can carry forward into the next financial year. The accrual is made at the wage and salary rates applicable in the following accounting year, being the period in which the employee takes the benefit. The accrual is charged to Surplus or Deficit on the Provision of Services, but then reversed out through the Movement in Reserves Statement so that holiday benefits are charged to revenue in the financial year in which holiday absence occurs.

Termination Benefits

Termination benefits are amounts payable as a result of a decision by the Council to terminate an officer's employment before the normal retirement date or an officer's decision to accept voluntary redundancy and are charged on an accruals basis to the relevant Portfolio in the Comprehensive Income and Expenditure Statement at the earlier of when the Council can no longer withdraw the offer of those benefits or when the Council recognises the costs for a restructuring.

Where termination benefits involve the enhancement of pensions, statutory provisions require the General Fund balance to be charged with the amount payable by the Council to the pension fund or pensioner in the year, not the amount calculated according to the relevant accounting standards. In the Movement of Reserves Statement, appropriations are required to and from the Pensions Reserve to remove the notional debits and credits for pension enhancement termination benefits and replace them with debits for the cash paid to the pension fund and pensioners and any such amounts payable but unpaid at the year-end.

Post Employment Benefits

Employees of the Council are members of the Local Government Pension Scheme, administered by Staffordshire County Council. The scheme provides defined benefits to members (retirement lump sums and pensions), earned as employees work for the Council.

The Local Government Scheme is accounted for as a defined benefit scheme:

- The liabilities of the Staffordshire County Council (SCC) pension fund attributable to the Council are included
 on the Balance Sheet on an actuarial basis using the projected unit method i.e. an assessment of the future
 payments that will be made in relation to retirement benefits earned to date by employees, based on
 assumptions about mortality rates, employee turnover rates, etc, and projections of projected earnings for
 current employees.
- Liabilities are discounted to their value at current prices, using an appropriate discount rate determined by the actuary.
- The assets of the SCC pension fund attributable to the Council are included in the Balance Sheet at their fair value:
 - o quoted securities current bid price
 - unquoted securities professional estimate
 - o unitised securities current bid price
 - o property market value
- The change in the net pensions liability is analysed into the following components:
 - current service cost the increase in liabilities as a result of years of service earned this year allocated in the Comprehensive Income and Expenditure Statement to the services for which the employees worked
 - o past service cost the increase in liabilities as a result of a scheme amendment or curtailment whose effect relates to years of service earned in earlier years - debited to the Surplus or Deficit on the Provision of Services in the Comprehensive Income and Expenditure Statement within the Resources line as part of Non-distributed costs.
 - net interest on the net defined benefit liability (asset), i.e. net interest expense for the Council the change during the period in the net defined benefit liability (asset) that arises from the passage of time charged to the Financing and Investment Income and Expenditure line of the Comprehensive Income and Expenditure Statement. This is calculated by applying the discount rate used to measure the defined benefit obligation at the beginning of the period to the net defined benefit liability (asset) at the beginning of the period, taking into account any changes in the net defined benefit liability (asset) during the period as a result of contribution and benefit payments.
 - the return on plan assets excluding amounts included in net interest on the net defined benefit liability (asset) charged to the Pensions Reserve as Other Comprehensive Income and expenditure.
 - actuarial gains and losses changes in the net pensions liability that arise because events have not coincided with assumptions made at the last actuarial valuation or because the actuaries have updated their assumptions - charged to the Pensions Reserve as Other Comprehensive Income and Expenditure.
 - o contributions paid to the SCC pension fund cash paid as employer's contributions to the pension fund in settlement of liabilities; not accounted for as an expense.

In relation to retirement benefits, statutory provisions require the General Fund balance to be charged with the amount payable by the Council to the pension fund or directly to pensioners in the year, not the amount calculated according to the relevant accounting standards. In the Movement in Reserves Statement, this means that there are appropriations to and from the Pensions Reserve to remove the notional debits and credits for retirement benefits and replace them with debits for the cash paid to the pension fund and pensioners and any such amounts payable but unpaid at the year end. The negative balance that arises on the Pensions Reserve thereby measures the beneficial impact to the General Fund of being required to account for retirement benefits on the basis of cash flows rather than as benefits are earned by employees.

Discretionary Benefits

The Council also has restricted powers to make discretionary awards of retirement benefits in the event of early retirements. Any liabilities estimated to arise as a result of an award to any member of staff are accrued in the year of the decision to make the award and accounted for using the same policies as are applied to the Local Government Pension Scheme.

(vii) Events After the Balance Sheet Date

Events after the Balance Sheet date are those events, both favourable and unfavourable, that occur between the end of the reporting period and the date when the Statement of Accounts is authorised for issue. Two types of events can be identified:

- those that provide evidence of conditions that existed at the end of the reporting period the Statement of Accounts is adjusted to reflect such events
- those that are indicative of conditions that arose after the reporting period the Statement of Accounts is not adjusted to reflect such events, but where a category of events would have a material effect, disclosure is made in the notes of the nature of the events and their estimated financial effect.

Events taking place after the date of authorisation for issue are not reflected in the Statement of Accounts.

(viii) Financial Instruments

Financial Liabilities

Financial liabilities are recognised on the Balance Sheet when the Council becomes a party to the contractual provisions of a financial instrument and are initially measured at fair value and are carried at their amortised cost. Annual charges to the Financing and Investment Income and Expenditure line in the Comprehensive Income and Expenditure Statement for interest payable are based on the carrying amount of the liability, multiplied by the effective rate of interest for the instrument. The effective interest rate is the rate that exactly discounts estimated future cash payments over the life of the instrument to the amount at which it was originally recognised.

For most of the borrowings held by the Council, this means that the amount presented in the Balance Sheet is the outstanding principal repayable (plus accrued interest); and interest charged to the Comprehensive Income and Expenditure Statement is the amount payable for the year according to the loan agreement.

Financial Assets

Financial assets are classified based on the business model for holding the assets and based on the make up of the cashflows. There are three main classes of financial asset measured at:

- amortised cost
- fair value through profit or loss (FVPL)
- fair value through other comprehensive income (FVOCI)

The Council's business model is to hold investments to collect contractual cash flows. Financial assets are therefore classified as amortised cost, except for those who contractual payments are not solely payment of principal and interest (ie where the cash flows do not take the form of a basic debt instrument).

Financial Assets measured at amortised cost

Financial assets measured at amortised cost are recognised on the Balance Sheet when the Council becomes a party to the contractual provisions of a financial instrument and are initially measured at fair value. They are subsequently measured at their amortised cost. Annual credits to the Financing and Investment Income and Expenditure line in the Comprehensive Income and Expenditure Statement (CIES) for interest receivable are based on the carrying value of the asset multiplied by the effective rate of interest for the instrument. For most of the financial assets held by the Council this means that the amount presented in the Balance Sheet is the outstanding principal receivable (plus accrued interest).

Any gains/losses that arise on the derecognition of an asset are credited or debited to the Financing and Investment Income and Expenditure line in the Comprehensive Income and Expenditure Statement.

Expected Credit Loss Model

The Council recognises expected credit losses on all of its financial assets held at amortised cost, either on a 12 month or lifetime basis. Only lifetime losses are recognised for trade receivables (debtors) held by the Council. The Council has also extended lifetime losses to lease receivables.

Impairment losses are calculated to reflect the expectation that the future cash flows might not take place because the borrower could default on their obligations. Credit risk plays a crucial part in assessing losses. Where risk has increased significantly or remains low, losses are assessed on the basis of 12 month expected credit losses.

(ix) Government Grants and Contributions

Whether paid on account, by instalments or in arrears, government grants and third party contributions and donations are recognised as due to the Council where there is reasonable assurance that:

- the Council will comply with the conditions attached to the payments, and
- the grants or contributions will be received.

Amounts recognised as due to the Council are not credited to the Comprehensive Income and Expenditure Statement until conditions attached to the grant or contribution have been satisfied. Conditions are stipulations that specify that the future economic benefits or service potential embodied in the asset acquired using the grant or contribution are required to be consumed by the recipient as specified, or future economic benefits or service potential must be transferred to the transferor.

Monies advanced as grants and contributions for which conditions have not been satisfied are carried in the Balance Sheet as creditors. When conditions are satisfied, the grant or contribution is credited to the relevant service line (attributable revenue grants and contributions) or Taxation and Non-Specific Grant Income (non-ringfenced revenue grants and all capital grants) in the Comprehensive Income and Expenditure Statement.

Where capital grants are credited to the Comprehensive Income and Expenditure Statement, they are reversed out of the General Fund Balance in the Movement in Reserves Statement. Where the grant has yet to be used to finance capital expenditure, it is posted to the Capital Grants Unapplied reserve. Where it has been applied, it is posted to the Capital Adjustment Account. Amounts in the Capital Grants Unapplied reserve are transferred to the Capital Adjustment Account once they have been applied to fund capital expenditure.

(x) Heritage Assets

Tangible and Intangible Heritage Assets

The Council's heritage assets comprise the Civic Regalia, art collection held at the Civic Centre and collections held across the heritage sites. The collections are held in support of the primary objective of increasing the knowledge, understanding and appreciation of the Council's history and local area. Heritage assets are recognised and measured (including the treatment of revaluation gains and losses) in accordance with the Council's accounting policies on property, plant and equipment. However some of the measurement rules are relaxed in relation to heritage assets as detailed below.

Civic Regalia

These items are reported in the Balance Sheet at insurance valuation. These insurance valuations are reviewed every five years.

Art Collection at Civic Offices

These items are reported in the Balance Sheet based on the latest valuation available which for this item is an insurance valuation.

Heritage Sites Collections

These items are reported in the Balance Sheet based on the latest valuation available which for this item is a formal valuation.

Heritage Assets - General

The carrying amounts of heritage assets are reviewed where there is evidence of impairment for heritage assets, e.g. where an item has suffered physical deterioration or breakage or where doubts arise to its authenticity. Any impairment is recognised and measured in accordance with the Council's general policies on impairment (see note xvii in this summary of significant accounting policies). The Council may occasionally dispose of heritage assets if unsuitable for public display. The proceeds of such items are accounted for in accordance with the Council's general provisions relating to the disposal of property, plant and equipment. Disposal proceeds are accounted for in accordance with statutory accounting requirements relating to capital expenditure and capital receipts (see note xvii in this summary of significant accounting policies).

(xi) Intangible Assets

Expenditure on non-monetary assets that do not have physical substance but are controlled by the Council as a result of past events (e.g. software licences) is capitalised when it is expected that future economic benefits or service potential will flow from the intangible asset to the Council.

Internally generated assets are capitalised where it is demonstrable that the project is technically feasible and is intended to be completed (with adequate resources being available) and the Council will be able to generate future economic benefits or deliver service potential by being able to sell or use the asset. Expenditure is capitalised where it can be measured reliably as attributable to the asset and is restricted to that incurred during the development phase (research and development expenditure cannot be capitalised).

Expenditure on the development of websites is not capitalised if the website is solely or primarily intended to promote or advertise the Council's goods or services.

Intangible assets are measured initially at cost. Amounts are only revalued where the fair value of the assets held by the Council can be determined by reference to an active market. In practice, no intangible asset held by the Council meets this criterion, and they are therefore carried at amortised cost. The depreciable amount of an intangible asset is amortised over its useful life to the relevant service line(s) in the Comprehensive Income and Expenditure Statement. Any gain or loss arising on the disposal or abandonment of an intangible asset is posted to the Other Operating Expenditure line in the Comprehensive Income and Expenditure Statement.

Where expenditure on intangible assets qualifies as capital expenditure for statutory purposes, amortisation, impairment losses and disposal gains and losses are not permitted to have an impact on the General Fund Balance. The gains and losses are therefore reversed out of the General Fund Balance in the Movement in Reserves Statement and posted to the Capital Adjustment Account and (for sale proceeds greater than £10,000) the Capital Receipts Reserve.

(xii) Interests in Companies and Other Entities

The Council has no material interests in companies and other entities that have the nature of subsidiaries, associates and jointly controlled entities and require it to prepare group accounts.

(xiii) Inventories and Long Term Contracts

Inventories are included in the Balance Sheet at the lower of cost or net realisable value.

Long term contracts are accounted for on the basis of charging the Surplus or Deficit on the Provision of Services with the value of works and services received under the contract during the financial year.

(xiv) Investment Properties

Investment properties are those that are used solely to earn rentals and/or for capital appreciation. The definition is not met if the property is used in any way to facilitate the delivery of services or production of goods is held for sale.

Investment properties are measured initially at cost and subsequently at fair value, based on the amount at which the asset could be exchanged between knowledgeable parties at arms-length. They are not depreciated but are revalued annually at fair value. Gains and losses on revaluation and disposal are posted to the Financing and Investment Income and Expenditure line in the Comprehensive Income and Expenditure Statement.

Rentals received in relation to investment properties are credited to the Financing and Investment Income line and result in a gain for the General Fund Balance. However, revaluation and disposal gains and losses are not permitted by statutory arrangements to have an impact on the General Fund Balance. The gains and losses are therefore reversed out of the General Fund Balance in the Movement in Reserves Statement and posted to the Capital Adjustment Account and (for any sale proceeds greater than £10,000) the Capital Receipts Reserve.

(xv) Leases

Leases are classified as finance leases where the lease terms transfer substantially all the risks and rewards incidental to ownership of the property, plant or equipment from the lessor to the lessee. All other leases are classified as operating leases.

Where a lease covers both land and buildings, the land and building elements are considered separately for classification.

Arrangements that do not have the legal status of a lease but convey a right to use an asset in return for payment are accounted for under this policy where fulfilment of the arrangement is dependent on the use of specific assets.

The Council as Lessee

Finance Leases

Property, plant and equipment held under finance leases are recognised on the Balance Sheet at the commencement of the lease at its fair value measured at the lease's inception (or the present value of the minimum lease payments, if lower). The asset is matched by a liability for the obligation to pay the lessor. Initial direct costs of the Council are added to the carrying amount of the asset. Premiums paid on entry into a lease are applied to writing down the lease liability. Contingent rents are charged as expenses in the periods in which they are incurred.

Lease payments are apportioned between:

- a charge for the acquisition of the interest in the property, plant or equipment applied to write down the lease liability, and
- a finance charge (debited to the Financing and Investment Income and Expenditure line in the Comprehensive Income and Expenditure Statement).

Property, plant and equipment recognised under finance leases are accounted for using the policies applied generally to such assets, subject to depreciation being charged over the lease term if this is shorter than the asset's estimated useful life (where ownership of the asset does not transfer to the Council at the end of the lease period).

The Council is not required to raise council tax to cover depreciation or revaluation and impairment losses arising on leased assets. Instead, a prudent annual contribution is made from revenue funds towards the deemed capital investment in accordance with statutory requirements. Depreciation, revaluation and impairment losses are therefore substituted by a revenue contribution in the General Fund Balance, by way of an adjusting transaction with the Capital Adjustment Account in the Movement In Reserves Statement for the difference between the two.

Operating Leases

Rentals paid under operating leases are charged to the Comprehensive Income and Expenditure Statement as an expense of the services benefiting from use of the leased property, plant and equipment. Charges are made on a straight line basis over the life of the lease, even if this does not match the pattern of payments (e.g. there is a rent-free period at the commencement of the lease).

The Council as Lessor

Finance Leases

Where the Council grants a finance lease over a property or an item of plant or equipment, the relevant asset is written out of the Balance Sheet as a disposal. At the commencement of the lease, the carrying amount of the asset in the Balance Sheet is written off to the Other Operating Expenditure line in the Comprehensive Income and Expenditure Statement as part of the gain or loss on disposal. A gain, representing the Council's net investment in the lease, is credited to the same line in the Comprehensive Income and Expenditure Statement also as part of the gain or loss on disposal (i.e. netted off against the carrying value of the asset at the time of disposal), matched by a lease (long-term debtor) asset in the Balance Sheet.

Lease rentals receivable are apportioned between:

- a charge for the acquisition of the interest in the property applied to write down the lease debtor (together with any premiums received), and
- finance income (credited to the Financing and Investment Income and Expenditure line in the Comprehensive Income and Expenditure Statement).

The gain credited to the Comprehensive Income and Expenditure Statement on disposal is not permitted by statute to increase the General Fund Balance and is required to be treated as a capital receipt. Where a premium has been received, this is posted out of the General Fund Balance to the Capital Receipts Reserve in the Movement in Reserves Statement. Where the amount due in relation to the lease asset is to be settled by the payment of rentals in future financial years, this is posted out of the General Fund Balance to the Deferred Capital Receipts Reserve in the Movement in Reserves Statement. When the future rentals are received, the element for the capital receipt for the disposal of the asset is used to write down the lease debtor. At this point, the deferred capital receipts are transferred to the Capital Receipts Reserve.

The written-off value of disposals is not a charge against council tax, as the cost of Property, Plant and Equipment is fully provided for under separate arrangements for capital financing. Amounts are therefore appropriated to the Capital Adjustment Account from the General Fund Balance in the Movement in Reserves Statement.

Operating Leases

Where the Council grants an operating lease over a property or an item of plant or equipment, the asset is retained in the Balance Sheet. Rental income is credited to the Other Operating Expenditure line in the Comprehensive Income and Expenditure Statement. Credits are made on a straight-line basis over the life the lease, even if this does not match the pattern of payments (e.g. there is a premium paid at the commencement of the lease). Initial direct costs incurred in negotiating and arranging the lease are added to the carrying amount of the relevant asset and charged as an expense over the lease term on the same basis as rental income.

(xvi) Overheads and Support Services

The costs of overheads and support services are charged to service segments in accordance with the Council's arrangements for accountability and financial performance. This means that the majority of the recharges are excluded as the budgets are produced and reported on within service segments at a controllable level, with only a small number of recharges included within the reported performance.

(xvii) Property, Plant and Equipment

Assets that have physical substance and are held for use in the production or supply of goods or services, for rentals to others, or for administrative purposes and that are expected to be used during more than one financial year are classified as Property, Plant and Equipment.

Recognition

Expenditure on the acquisition, creation or enhancement of Property, Plant and Equipment is capitalised on an accruals basis, provided that it is probable that the future economic benefits or service potential associated with the item will flow to the Council and the cost of the item can be measured reliably. Expenditure that maintains but does not add to an asset's potential to deliver future economic benefits or service potential (i.e. repairs and maintenance) is charged as an expense when it is incurred. The de minimus value for items to be treated as capital expenditure is £20,000.

Measurement

Assets are initially measured at cost, comprising:

- the purchase price
- any costs attributable to bringing the asset to the location and condition necessary for it to be capable of operating in the manner intended by management
- the initial estimate of the costs of dismantling and removing the item and restoring the site on which it is located.

The Council does not capitalise borrowing costs incurred whilst assets are under construction.

The cost of assets acquired other than by purchase is deemed to be its fair value, unless the acquisition does not have commercial substance (i.e. it will not lead to a variation in the cash flows of the Council). In the latter case, where an asset is acquired via an exchange, the cost of the acquisition is the carrying amount of the asset given up by the Council.

Donated assets are measured initially at fair value. The difference between fair value and any consideration paid is credited to the Taxation and Non-Specific Grant Income line of the Comprehensive Income and Expenditure Statement, unless the donation has been made conditionally. Until conditions are satisfied, the gain is held in the Donated Assets Account. Where gains are credited to the Comprehensive Income and Expenditure Statement, they are reversed out of the General Fund Balance to the Capital Adjustment Account in the Movement in Reserves Statement.

Assets are then carried in the Balance Sheet using the following measurement bases:

- infrastructure, community assets depreciated historical cost (DHC)
- assets under construction cost
- surplus assets the current value measurement basis is fair value, estimated at highest and best use from a market participant's perspective
- all other assets current value, determined as the amount that would be paid for the asset in its existing use (EUV).

Where there is no market-based evidence of fair value because of the specialist nature of an asset, depreciated replacement cost (DRC) is used as an estimate of fair value.

Where non-property assets that have short useful lives or low values (or both), depreciated historical cost basis is used as a proxy for fair value.

Assets included in the Balance Sheet at current value are revalued sufficiently regularly to ensure that their carrying amount is not materially different from their current value at the year-end, but as a minimum every five years.

Increases in valuations are matched by credits to the Revaluation Reserve to recognise unrealised gains. Exceptionally, gains might be credited to the Comprehensive Income and Expenditure Statement where they arise from the reversal of a loss previously charged to a service.

Where decreases in value are identified, they are accounted for by:

- where there is a balance of revaluation gains for the asset in the Revaluation Reserve, the carrying amount of the asset is written down against that balance (up to the amount of the accumulated gains)
- where there is no balance in the Revaluation Reserve or an insufficient balance, the carrying amount of the
 asset is written down against the relevant service line(s) in the Comprehensive Income and Expenditure
 Statement.

The Revaluation Reserve contains revaluation gains recognised since 1 April 2007 only, the date of its formal implementation. Gains arising before that date have been consolidated into the Capital Adjustment Account.

Impairment

Assets are assessed at each year-end as to whether there is any indication that an asset may be impaired. Where indications exist and any possible differences are estimated to be material, the recoverable amount of the asset is estimated and, where this is less than the carrying amount of the asset, an impairment loss is recognised for the shortfall.

Where impairment losses are identified, they are accounted for by:

- where there is a balance of revaluation gains for the asset in the Revaluation Reserve, the carrying amount of the asset is written down against that balance up to the amount of the accumulated gains.
- where there is no balance in the Revaluation Reserve or an insufficient balance, the carrying amount of the asset is written down against the relevant service line(s) in the Comprehensive Income and Expenditure Statement.

Where an impairment loss is reversed subsequently, the reversal is credited to the relevant service line(s) in the Comprehensive Income and Expenditure Statement, up to the amount of the original loss, adjusted for depreciation that would have been charged if the loss had not been recognised.

Depreciation

Depreciation is provided for on all Property, Plant and Equipment assets by the systematic allocation of their depreciable amounts over their useful lives. An exception is made for assets without a determinable finite useful life (i.e. freehold land and certain Community Assets) and assets that are not yet available for use (i.e. assets under construction).

Depreciation is calculated on the following bases:-

- dwellings and other buildings straight-line allocation over the life of the property as estimated by the valuer
- vehicles, plant and equipment straight-line allocation on historic cost over 7 to 15 years or over the period of the
- infrastructure straight-line allocation on historic cost over 25 years

Where an item of Property, Plant and Equipment asset has major components whose cost is significant in relation to the total cost of the item, the components are depreciated separately. The Council has established a de minimus threshold in relation to componentisation of £1 million or 10% of the total asset value.

Revaluation gains are also depreciated, with an amount equal to the difference between current value depreciation charged on assets and the depreciation that would have been chargeable based on their historical cost being transferred each year from the Revaluation Reserve to the Capital Adjustment Account.

Disposals and Non-Current Assets Held for Sale

When it becomes probable that the carrying amount of an asset will be recovered principally through a sale transaction rather than through its continuing use, it is reclassified as an Asset Held for Sale. The asset is revalued immediately before reclassification and then carried at the lower of this amount and fair value less costs to sell. Where there is a subsequent decrease to fair value less costs to sell, the loss is posted to the Other Operating expenditure line in the Comprehensive Income and Expenditure Statement. Gains in fair value are recognised only up to the amount of any losses previously recognised in the Surplus or Deficit on Provision of Services. Depreciation is not charged on Assets Held for Sale.

If assets no longer meet the criteria to be classified as Assets Held for Sale, they are reclassified back to non-current assets and valued at the lower of their carrying amount before they were classified as held for sale; adjusted for depreciation, amortisation or revaluations that would have been recognised had they not been classified as Held for Sale and their recoverable amount at the date of the decision not to sell.

Assets that are to be abandoned or scrapped are not reclassified as Assets Held for Sale.

When an asset is disposed of or decommissioned, the carrying amount of the asset in the Balance Sheet (whether Property, Plant and Equipment or Assets Held for Sale) is written off to the Other Operating Expenditure line in the Comprehensive Income and Expenditure as part of the gain or loss on disposal. Receipts from disposals (if any) are credited to the same line in the Comprehensive Income and Expenditure Statement also as part of the gain or loss on disposal (i.e. netted off against the carrying value of the asset at the time of disposal). Any revaluation gains accumulated for the asset in the Revaluation Reserve are transferred to the Capital Adjustment Account.

Amounts received for a disposal in excess of £10,000 are categorised as capital receipts and are credited to the Capital Receipts Reserve, and can then only be used for new capital investment or set aside to reduce the Council's underlying need to borrow (the capital financing requirement). Receipts are appropriated to the Reserve from the General Fund Balance in the Movement in Reserves Statement.

The written-off value of disposals is not a charge against council tax, as the cost of property, plant & equipment is fully provided for under separate arrangements for capital financing. Amounts are appropriated to the Capital Adjustment Account from the General Fund Balance in the Movement in Reserves Statement.

(xviii) Provisions, Contingent Liabilities and Contingent Assets

Provisions

Provisions are made where an event has taken place that gives the Council a legal or constructive obligation that probably requires settlement by a transfer of economic benefits or service potential, and a reliable estimate can be made of the amount of the obligation. For instance, the Council may be involved in a court case that could eventually result in the making of a settlement or the payment of compensation.

Provisions are charged as an expense to the appropriate service line in the Comprehensive Income and Expenditure Statement in the year that the Council becomes aware of the obligation, and are measured at the best estimate at the balance sheet date of the expenditure required to settle the obligation, taking into account relevant risks and uncertainties.

When payments are eventually made, they are charged to the provision carried in the Balance Sheet. Estimated settlements are reviewed at the end of each financial year - where it becomes less than probable that a transfer of economic benefits will now be required (or a lower settlement than anticipated is made), the provision is reversed and credited back to the relevant service.

Where some or all of the payment required to settle a provision is expected to be recovered from another party (e.g. from an insurance claim), this is only recognised as income for the relevant service if it is virtually certain that reimbursement will be received if the Council settles the obligation.

Contingent Liabilities

A contingent liability arises where an event has taken place that gives the Council a possible obligation whose existence will only be confirmed by the occurrence or otherwise of uncertain future events not wholly with the control of the Council. Contingent liabilities also arise in circumstances where a provision would otherwise be made but either it is not probable that an outflow of resources will be required or the amount of the obligation cannot be measured reliably.

Contingent liabilities are not recognised in the Balance Sheet but disclosed in a note to the accounts.

Contingent Assets

A contingent asset arises where an event has taken place that gives the Council a possible asset whose existence will only be confirmed by the occurrence or otherwise of uncertain future events not wholly within the control of the Council.

Contingent assets are not recognised in the Balance Sheet but disclosed in a note to the accounts where it is probable that there will be an inflow of economic benefits or service potential.

(xix) Reserves

The Council sets aside specific amounts as reserves for future policy purposes or to cover contingencies. Reserves are created by appropriating amounts out of the General Fund Balance in the Movement in Reserves Statement. When expenditure to be financed from a reserve is incurred, it is charged to the appropriate service in that year to score against the Surplus or Deficit on the Provision of Services in the Comprehensive Income and Expenditure Statement. The reserve is then appropriated back into the General Fund Balance in the Movement in Reserves Statement so that there is no net charge against council tax for the expenditure.

Certain reserves are kept to manage the accounting processes for non-current assets, financial instruments, retirement and employee benefits and do not represent usable resources for the Council - these reserves are explained in the relevant policies.

(xx) Revenue Expenditure Funded from Capital under Statute

Expenditure incurred during the year that may be capitalised under statutory provisions but that does not result in the creation of a non-current asset has been charged as expenditure to the relevant service in the Comprehensive Income and Expenditure Statement in the year. Where the Council has determined to meet the cost of this expenditure from existing capital resources or by borrowing, a transfer in the Movement in Reserves Statement from the General Fund Balance to the Capital Adjustment Account then reverses out the amounts charged so that there is no impact on the level of council tax.

(xxi) VAT

VAT payable is included as an expense only to the extent that it is not recoverable from Her Majesty's Revenue and Customs. VAT receivable is excluded from income.

(xxii) Tax Income (Council Tax, Non-Domestic Rates (NDR) and Rates)

Billing authorities act as agents, collecting council tax and non-domestic rates (NDR) on behalf of the major preceptors (including government for NDR) and as principals, collecting council tax and NDR for ourselves. The Council is required to maintain a separate fund (i.e. Collection Fund) for the collection and distribution of amounts due in respect of council tax and NDR. Under the legislative framework for the Collection Fund, billing authorities, major preceptors and central government share proportionately the risks and rewards that the amount of council tax and NDR collected could be less or more than predicted.

Accounting for Council Tax and NDR

The council tax and NDR income included in the Comprehensive Income and Expenditure Statement is the Council's share of accrued income for the year. However, regulations determine the amount of council tax and NDR that must be included in the Council's General Fund. Therefore, the difference between the income included in the Comprehensive Income and Expenditure Statement and the amount required by regulation to be credited to the General Fund is taken to the Collection Fund Adjustment Account and included as a reconciling item in the Movement in Reserves Statement.

The Balance Sheet includes the Council's share of the end of year balances in respect of council tax and NDR relating to arrears, impairment allowances for doubtful debts, overpayments and prepayments and appeals.

Where debtor balances for the above are identified as impaired because of a likelihood arising from a past event that payments due under the statutory arrangements will not be made (fixed or determinable payments), the asset is written down and a charge made to the Collection Fund. The impairment loss is measured as the difference between the carrying amount and the revised future cash flows.

(xxiii) Fair Value Measurement

The Council measures some of its non-financials assets such as surplus assets and investment properties and it's financial instruments for certificates of deposit at fair value at each reporting date. Fair value is the price that would be received to sell an asset or paid to transfer a liability in an orderly transaction between market participants at the measurement date. The fair value measurement assumes that the transaction to sell the asset or transfer the liability takes place either:

- (a) in the principal market for the asset or liability, or
- (b) in the absence of a principal market, in the most advantageous market for the asset or liability

The Council measures the fair value of an asset or liability using the assumptions that market participants would use when pricing the asset or liability, assuming that market participants act in their economic best interest.

When measuring the fair value of a non-financial asset, the Council takes into account a market participant's ability to generate economic benefits by using the asset in its highest and best use or by selling it to another market participant that would use the asset in its highest and best use.

The Council uses valuation techniques that are appropriate in the circumstances and for which sufficient data is available, maximising the use of relevant observable inputs and minimising the use of unobservable inputs.

Inputs to the valuation techniques in respect of assets and liabilities for which fair value is measured or disclosed in the Council's financial statements are categorised within the fair value hierarchy as follows:

- Level 1 quoted prices (unadjusted) in active markets for identical assets or liabilities that the Council can access at the measurement date
- Level 2 inputs other than quoted prices included within Level 1 that are observable for the asset or liability, either directly or indirectly
- Level 3 unobservable inputs for the asset or liability.

2. Accounting Standards That Have Been Issued But Have Not Yet Been Adopted

The Code of Practice on Local Authority Accounting in the United Kingdom (the code) requires the disclosure of information relating to the expected impact of an accounting change that will be required by a new standard that has been issued but not yet adopted. This applies to the adoption of the following new or amended standards within the 2020/21 Code. The Code also requires that changes in accounting policy are applied retrospectively unless transitional arrangements are specified, this would result in an impact on disclosures spanning two financial years.

New standards introduced in the Code that apply from 1 April 2020 are:

- Amendments to IAS28 Investments in Associates and Joint Ventures: Long-term Investments in Associates and Joint Ventures
- Annual Improvements to IFRS Standards 2015-2017 Cycle
- Amendments to IAS19 Employee Benefits: Plan Amendment, Curtailment or Settlement.

These changes are not expected to have a material impact on the Council's accounts.

There was planned to be changes to the IFRS 16 Leasing Standard which will require authorities that are lessees to recognise most leases on their balance sheets as right-of-use assets with corresponding lease liabilities. CIPFA / LASAAC have deferred implementation for local government to 1 April 2021.

3. Critical Judgements in Applying Accounting Policies

In applying the accounting policies set out in Note 1, the Council has had to make certain judgements about complex transactions or those involving uncertainty about future events. The critical judgements made in the Statement of Accounts are:

Future levels of government funding

There is a high degree of uncertainty about future levels of funding for local government. However, the Council has determined, through it's Medium Term Financial Planning, that the impact of this uncertainty is not yet sufficient to provide an indication that the assets of the Council might be impaired as a result of a need to close facilities and reduce levels of service provision.

4. Assumptions Made About The Future And Other Major Sources Of Estimation Uncertainty

The Statement of Accounts contains estimated figures that are based on assumptions made by the Council about the future or that are otherwise uncertain. Estimates are made taking into account historical experience, current trends and other relevant factors. However because balances cannot be determined with certainty, actual results could be materially different from the assumptions and estimates.

The items in the Council's Balance Sheet as at 31 March 2021 for which there is a significant risk of material adjustment in the forthcoming financial year are as follows:

Item	Uncertainties	Effect if Actual Results Differ from Assumptions
Property Plant and Equipment	Assets are depreciated over useful lives that are dependent on assumptions about the level of repairs and maintenance that will be incurred to individual assets. The current economic climate makes it uncertain that the Council will be able to sustain its current spending on repairs and maintenance, bringing into doubt the useful lives assigned to assets.	If the useful life of assets is reduced, depreciation increases and the carrying amount of the assets fall. It is estimated that the annual depreciation charge for buildings would decrease by £317,,000 for every year that useful lives had to be reduced.
Pensions Liability	Estimation of the net liability to pay pensions depends on a number of complex judgements relating to the discount rate used, the rate at which salaries are projected to increase, changes in retirement ages, mortality rates and expected returns on pension fund assets. A firm of consulting actuaries is engaged to provide the Council with expert advice about the assumptions to be applied.	The effects on the net pensions liability of changes in individual assumptions can be measured. The actuary has provided sensitivity information about the effects of changes in assumptions. The financial impact of these changes are detailed in note 43 to the accounts.
Sundry debt	At 31 March 2021 the Council's balance of sundry	If collection rates were to deteriorate for a 1%
arrears	debts was £2.558m. A review of significant balances suggested that an impairment of doubtful debts of 79.30% was appropriate (£2.028m) However, in the current economic climate this level of debt will require constant monitoring.	increase in the amount of impairment of doubtful debts would require an additional).£25,600 to set aside as an allowance.
Council tax	At 31 March 2021 the Council's share of the	If collection rates were to deteriorate for a 1%
arrears	council tax debtors included in the Councils accounts was £669,554. A review of significant balances suggested that an impairment of doubtful debts of 76.87% (£514,679) was appropriate However, in the current economic climate this level of debt will require constant monitoring.	increase in the amount of impairment of doubtful debts would require an additional £6,696 to set aside as an allowance.
Business rates	At 31 March 2021 the Council's share of the	If collection rates were to deteriorate for a 1%
arrears	business rates debtors included in the Council's accounts was £1,426,896. A review of significant balances suggested that an impairment of doubtful debts of 57.74% (£823,888) was appropriate However, in the current economic climate this level of debt will require constant monitoring.	increase in the amount of impairment of doubtful debts would require an additional £14,269 to set aside as an allowance.
Business rates appeals	At 31 March 2021 the Council's share of the business rates appeals included in the Council's accounts was £3,170,000.	If there was an increase of 1% in the appeals percentages (based on each individual category of property) this would require an additional £379,000 to be set aside.

5. Material Items of Income and Expense

The Code requires that where items are not disclosed on the face of the Comprehensive Income and Expenditure Account, that the nature and amount of material items should be disclosed in a note to the accounts. The material items of income and expenses for 2020/21 are as follows:

There has been an increase in the net cost of services of £5.162m. This is primarily due to the following;

	£000	£000
General Fund:		
Revenue Expenditure Funded by Capital Under Statute (REFCUS)	2,374	
Depreciation of Assets	384	
Impairment of Assets	2,272	
Rates	92	
Current Service Cost	(1,023)	
Pension Interest adjustments	282	
Past Pension deficit	162	
Waste contract	57	
Blue bags implementation 19/20	(120)	
Waste Gate fees	118	
Chargeable garden waste	(273)	
Garden Community	84	
Town Centre protocol	64	
District Elections 19/20	(192)	
Local Development Framework	(145)	
Civic Centre rental income	256	
Cremation Fees	(354)	
Planning Fees-major applications	(168)	
Parking income	1,419	
Leisure contract	237	
S106 receipts adjustment re 18/19	413	
Increased homeless grant	(106)	
Covid 19 grant	(26)	
DGLG Compliance and Enforcement Grant	(55)	
SCC Local Track and Trace	(50)	
SCC Test and Trace	(66)	
SCC County Fund	(56)	
DCLG Garden Communities grant	(360)	
Cyber security grant	(250)	
Reduced court cost/penalties	`215 [°]	
Other	(23)	
		5,162

6. Expenditure and Funding Analysis

The Expenditure and Funding Analysis shows how annual expenditure is used and funded from resources (government grants, council tax and business rates) by local authorities in comparison with those resources consumed or earned by authorities in accordance with generally accepted accounting practices. It also shows how this expenditure is allocated for decision making purposes between the Council's directorates/services/departments. Income and expenditure accounted for under generally accepted accounting practices is presented more fully in the Comprehensive Income and Expenditure Statement.

Net Expend Chargeable to the General Fund	Ear- marked Reserves	2019/2020 Adjust's between the Funding and Accounting Basis	Internal Recharge	Net Expend in the CIES		Net Expend Chargeable to the General Fund	Ear- marked Reserves	2020/2021 Adjust's between the Funding and Accounting Basis	Internal Recharge	Net Expend in the CIES
£000	£000	£000	£000	£000		£000	£000	£000	£000	£000
851	(51)	837	-	1,637	Community	889	(9)	767	-	1,647
4,693	(242)	732	289	5,472	Environment	4,414	(519)	491	286	4,672
2,113	63	1,261	(207)	3,230	Leisure	2,596	(188)	2,708	(211)	4,905
425	(186)		(79)		Planning & Regeneration	1,924	(409)	3,054	(75)	4,494
6,427	(329)	(180)	(3)		Resources	6,822	(549)	(39)	-	6,234
14,509	(745)		-	17,114		16,645	(1,674)	6,981	-	21,952
	(157)		-		_Hosted		203	(4)	-	199
14,509	(902)		-	,	Net Cost of Services	16,645	(1,471)	6,977	-	22,151
(14,591)	(5,865)	(3,162)	-	\ , ,	Other Income and Expenditure	(16,815)	(13,520)	7,079	-	(23,256)
(82)	(6,767)	220	-	(6,629)	(Surplus)/Deficit on Provision of	(170)	(14,991)	14,056	-	(1,105)
					Services					
(1,313)	(12,058)				Opening General Fund Balance	(1,226)	(18,994)			
169	(169)				Transfer to Earmarked Reserves	-	-			
(82)	(6,767)				Less/Plus Surplus or Deficit on General Fund Balance in year	(170)	(14,991)			
(1,226)	(18,994)	• •			Closing General Fund Balance at 31 March 2021	(1,396)	(33,985)	:		

7. Expenditure and Funding Analysis

Adjustments between Funding and Accounting Basis 2020/21

Adjustments from General Fund to arrive at the Comprehensive Income and Expenditure Statement amounts Community Environment Leisure Planning Resources Hosted Net Cost of Services	765 542 2,741 3,764 223 8,035	Net change for (37) (23) (2) (106) (2) (108)	36 Other Statutory 8 000 Adjustments 74 74 74 74 74 74 74 74 74 74 74 74 74	\$ 1000 Adjustments Adjustments Adjustments \$ 1000 A	Other Non- (32) (32) (389) (296) (1,026)	766 490 2,708 3,054 (39) 6,979 (4)
Other income and expenditure from the Expenditure and Funding Analysis	(4,921)	1,020	9,955	6,054	1,026	7,080
Difference between General Fund surplus or	3,114	912	10,029	14,055	-	14,055
deficit and Comprehensive Income and Expenditure Statement Surplus or Deficit on the Provision of Services						
Expenditure Statement Surplus or Deficit on						
Expenditure Statement Surplus or Deficit on the Provision of Services Adjustments between Funding and Accounting Bar Adjustments from General Fund to arrive at the Comprehensive Income and Expenditure Statement amounts	က္တီ Adjustments for ဓိ Capital Purposes	Net change for the Pensions Adjustments	ದ್ದಿ Other Statutory e Adjustments	සි Total Statutory o Adjustments	Other Non- & Statutory & Adjustments	က္တ Total e o Adjustments
Expenditure Statement Surplus or Deficit on the Provision of Services Adjustments between Funding and Accounting Base Adjustments from General Fund to arrive at the Comprehensive Income and Expenditure Statement amounts Community Environment Leisure	6 6 9 6 Capital Purposes	35 193 229	£000 (3) 1 2	£000 837 763 1,261	£000 - (31) -	£000 837 732 1,261
Expenditure Statement Surplus or Deficit on the Provision of Services Adjustments between Funding and Accounting Base Adjustments from General Fund to arrive at the Comprehensive Income and Expenditure Statement amounts Community Environment Leisure Planning Resources	9 8 8 Adjustments for 6 9 6 Capital Purposes	35 193 229 118 20 595	£000 (3) 1	£000 837 763 1,261 722 26 3,609	£000	£000 837 732 1,261 700 (180) 3,350
Expenditure Statement Surplus or Deficit on the Provision of Services Adjustments between Funding and Accounting Bar Adjustments from General Fund to arrive at the Comprehensive Income and Expenditure Statement amounts Community Environment Leisure Planning	B 60 6 6 6 6 6 6 6 6 6 6 6 6 6 6 6 6 6 6	\$2000 \$25 \$193 \$229 \$118 \$20	£000 (3) 1 2 2 3	£000 837 763 1,261 722 26	£000 - (31) - (22) (206)	£000 837 732 1,261 700 (180)
Expenditure Statement Surplus or Deficit on the Provision of Services Adjustments between Funding and Accounting Base Adjustments from General Fund to arrive at the Comprehensive Income and Expenditure Statement amounts Community Environment Leisure Planning Resources Hosted	3 3,009 3 3,009 3 3,009	35 193 229 118 20 595 30	£000 (3) 1 2 2 3 5 2	£000 837 763 1,261 722 26 3,609 32	£000 - (31) - (22) (206) (259) -	£000 837 732 1,261 700 (180) 3,350 32

Adjustments for Capital Purposes

This column adds in depreciation and impairment and revaluation gains and losses in the services line, and for:

- Other operating expenditure adjusts for capital disposals with a transfer of income on disposal of assets and the amounts written off for those assets.
- Financing and investment income and expenditure the statutory charges for capital financing i.e. Minimum Revenue Provision and other revenue contributions are deducted from other income and expenditure as these are not chargeable under generally accepted accounting practices.
- Taxation and non-specific grant income and expenditure capital grants are adjusted for income not
 chargeable under generally accepted accounting practices. Revenue grants are adjusted from those
 receivable in the year to those receivable without conditions or for which conditions were satisfied through the
 year. The Taxation and Non specific Grant Income and Expenditure line is credited with capital grants
 receivable in the year without conditions or for which conditions were satisfied in the year.

Net Change for the Pensions Adjustments

For the removal of pension contributions and the addition of IAS19 Employee Benefits pension related expenditure and Income:

- Services This represents the removal of the employer pension contributions made by the Council as allowed by statute and the replacement with current service costs and past service costs.
- Financing and investment income and expenditure the net interest on the defined benefit liability is charged to the CIES.

Other Statutory Adjustments

Difference between amounts debited/credited to the Comprehensive Income and Expenditure Statement and amounts payable/receivable to be recognised under statute:

- Financing and investment income and expenditure the other statutory adjustments column recognises adjustments to the General Fund for the timing differences for premiums and discounts.
- Taxation and non-specific grant income and expenditure represents the difference between what is
 chargeable under statutory regulations for council tax and NNDR that was projected to be received at the start
 of the year and the income recognised under generally accepted accounting practices in the Code. This is a
 timing difference as any difference will be brought forward in future Surpluses or Deficits on the Collection Fund.

Other Non-statutory Adjustments

Other non-statutory adjustments represent amounts debited/credited to service segments which need to be adjusted against the 'Other income and expenditure from the Expenditure and Funding Analysis' line to comply with the presentational requirements in the Comprehensive Income and Expenditure Statement:

- Financing and investment income and expenditure the other non-statutory adjustments column recognises adjustments to Portfolios e.g. for interest income and expenditure.
- Taxation and non-specific grant income and expenditure the other non-statutory adjustments column recognises adjustments to Portfolios e.g. for unringfenced government grants.
- The Council's reportable segments are based on the portfolio's of the Council as structured by members and service departments.

8. Segmental Income

Income received from external customers (excluding grants) on a segmental basis is analysed below:

2019/20		2020/21
Income		Income
from		from
Services		Services
£000		£000
256	Community	509
4,676	Environment	5,313
115	Leisure	74
3,675	Planning & Regeneration	2,198
2,796	Resources	2,486_
11,518	Sub Total	10,580
270	_ Hosted	450_
11,788	Total income analysed on a segmental basis	11,030

9. Expenditure and Income Analysed by Nature

The Council's expenditure and income is analysed as follows:

2019/20		2020/21
£000		£000
	Expenditure	
11,226	Employee benefits expenses	10,563
36,548	Other services expenses	38,213
2,213	Depreciation, amortisation, impairment	8,200
1,846	Interest payments	1,523
1,097	Precepts and levies	1,217
1,051	Gain on the disposal of assets	(1,054)
53,981	Total Expenditure	58,662
	Income	
11,788	Fees, charges and other service income	11,030
324	Interest and investment income	295
20,240	Income from council tax and non-domestic rates	16,052
28,258	Government grants and contributions	32,391
60,610	Total Income	59,768
(6,629)	Surplus or Deficit on the Provision of Services	(1,106)

10. Revenue from Contracts with Service Recipients

The Council exposure to this area is only in relation to a limited number of areas. These are:

- a) Planning fees
- b) Land charges fees

These amounts occur due to timings from receipt of monies to processing of application. There are no contract assets or liabilities held for either 2019/20 or 2020/21.

Amounts included in the Comprehensive income and Expenditure Statement for contracts with service recipients:

2019/20		2020/21
£000		£000
261	Revenue from contracts with service recipients	135
261	Total Included in Comprehensive Income and Expenditure	135
	Statement	

Amounts included in the Balance Sheet for contracts with service recipients:

2019/20		2020/21
£000		£000
261 Re	eceivables, which are included within debtors (note 22)	135
261 To	stal Included in Net Assets	135

The value of revenue that is expected to be recognised in the future related to performance obligations that are unsatisfied (or partially unsatisfied) at the end of the year is:

31 March 2020 £000		31 March 2021 £000
261	Not later than one year	135
-	Later than one year	-
261	Amounts of transaction price, partially or fully unsatisfied	135

11. Adjustments Between Accounting Basis And Funding Basis Under Regulations

This note details the adjustments that are made to the Comprehensive Income and Expenditure recognised by the Council in 2020/21 in the year in accordance with proper accounting practice to the resources that are specified by statutory provisions as being available to the Council to meet future capital and revenue expenditure.

The following sets out a description of the reserves that the adjustments are made against.

General Fund Balance

The General Fund is the statutory fund into which all the receipts of the Council are required to be paid and out of which all liabilities of the Council are to be met, except to the extent that statutory rules might provide otherwise. These rules can also specify the financial year in which liabilities and payments should impact on the General Fund Balance, which is not necessarily in accordance with proper accounting practice. The General Fund Balance therefore summarises the resources that the Council is statutorily empowered to spend on its services or on capital investment (or the deficit of resources that the Council is required to recover) at the end of the financial year.

Capital Receipts Reserve

The Capital Receipts Reserve holds the proceeds from the disposal of land or other assets, which are restricted by statute from being used other than to fund new capital expenditure or to be set aside to finance historical capital expenditure. The balance on the reserve shows the resources that have yet to be applied for these purposes at the year end.

Capital Grants Unapplied

The Capital Grants Unapplied Account (Reserve) holds the grants and contributions received towards capital projects for which the Council has met the conditions that would otherwise require repayment of the monies but which have yet to be applied to meet expenditure. The balance is restricted by grant terms as to the capital expenditure against which it can be applied and/or the financial year in which this can take place.

Usable Reserves

2020/21	ന് General Fund O Balance	က Capital Receipts O Reserve	က္က Capital Grants O Unapplied	Movement in
Adjustments to the Revenue Resources	2000	2000	2000	2000
Amounts by which income and expenditure included in the				
Comprehensive Income and Expenditure Statement are different from				
revenue for the year calculated in accordance with statutory requirements:				
 Pension costs (transferred to (or from) the Pensions Reserve) 	(913)	-	-	913
 Financial Instruments (transferred to the Financial Instruments 	-	-	-	-
Adjustments Account)				
Council Tax and NDR (transfer to or from Collection Fund)	(9,955)	-	-	9,955
Holiday pay (transferred to the Accumulated Absences Reserve)	(74)	-	(050)	74
Reversal of entries included in the Surplus or Deficit on the Provision of	(5,960)	-	(950)	6,910
Services in relation to capital expenditure (these items are charged to the Capital Adjustment Account.				
Gain / loss non current deferred receipts	_	_	_	_
Total Adjustments to the Revenue Resources	(16,902)	-	(950)	17,852
Adjustments between Revenue and Capital Resources	4.070	(4.070)		
Transfer of non-current asset sale proceeds from revenue to the Capital	1,076	(1,076)	-	-
Receipts Reserve	(20)	20		
 Administrative costs of non-current asset disposals (funded by a contribution from the Capital Receipts Reserve) 	(20)	20	-	-
Statutory provision for the repayment of debt (transfer from the Capital	352	_	_	(352)
Adjustment Account)	332			(002)
Capital expenditure financed from revenue balances (transfer to the	1,438	_	_	(1,438)
Capital Adjustment Account)	1,100			(1,100)
Total Adjustments between Revenue and Capital Resources	2,846	(1,056)	-	(1,790)
Adjustments to Capital Resources				
Use of Capital Receipts Reserve to finance capital expenditure	-	1,900	-	(1,900)
Application of capital grants to finance capital expenditure Cook payments in relation to deferred capital receipts.	-	-	375	(375)
 Cash payments in relation to deferred capital receipts Total Adjustments to Capital Resources 	_	1,900	375	- (2,275)
τοται Αυμοτιποπιο το Φαρπαι Νεοσυποεο	-	1,300	3/3	(4,413)
Total Adjustments	(14,056)	844	(575)	13,787

Usable Reserves

2019/20	පි General Fund S Balance	က္က Capital Receipts O Reserve	င်္က Capital Grants O Unapplied	Movement in B Unusable G Reserves
Adjustments to the Revenue Resources				
Amounts by which income and expenditure included in the Comprehensive Income and Expenditure Statement are different from revenue for the year calculated in accordance with statutory requirements:				
Pension costs (transferred to (or from) the Pensions Reserve)	(1,968)	-	-	1,968
 Financial Instruments (transferred to the Financial Instruments Adjustments Account) 	-	-	-	-
 Council Tax and NDR (transfer to or from Collection Fund) 	1,445	-	-	(1,445)
Holiday pay (transferred to the Accumulated Absences Reserve)	(7)	-	- (2-2)	7
 Reversal of entries included in the Surplus or Deficit on the Provision of Services in relation to capital expenditure (these items are charged to the Capital Adjustment Account. 	(791)	-	(859)	1,650
Gain / loss non current deferred receipts	-	-	-	-
Total Adjustments to the Revenue Resources	(1,321)	-	(859)	2,180
Adjustments between Revenue and Capital Resources				
 Transfer of non-current asset sale proceeds from revenue to the Capital Receipts Reserve 	-	-	-	-
 Administrative costs of non-current asset disposals (funded by a contribution from the Capital Receipts Reserve) 	-	-	-	-
 Statutory provision for the repayment of debt (transfer from the Capital Adjustment Account) 	356	-	-	(356)
 Capital expenditure financed from revenue balances (transfer to the Capital Adjustment Account) 	745	-	-	(745)
Total Adjustments between Revenue and Capital Resources	1,101	-	-	(1,101)
Adjustments to Conital Becourses				
Adjustments to Capital Resources • Use of Capital Receipts Reserve to finance capital expenditure	_	454	_	(454)
Application of capital grants to finance capital expenditure	-	-	81	(81)
Cash payments in relation to deferred capital receipts	-		-	-
Total Adjustments to Capital Resources	-	454	81	(535)
Total Adjustments	(220)	454	(778)	544
	1/		(/	

12 Transfers to/from Earmarked Reserves

This note details the amounts set aside from the General Fund balances in earmarked reserves to provide financing for future expenditure plans and the amounts posted back from earmarked reserves to meet General Fund expenditure in 2021/22.

	ო 6 8 Balance at 1 April 2019	స్త G Transfers Out 2019/20	ტ 6 Transfers in 2019/20	සී Balance at 31 March පි 2020	ტ 6 Transfers Out 2020/21	ო 6 6 Transfers in 2020/21	స్త G Balance at 1 April 2021
General Fund:							
Revenue							
General	(4,042)	2,354	(4,925)	(6,613)	1,933	(6,047)	(10,727)
Section 106	(1,018)	100	(447)	(1,365)	465	(262)	(1,162)
Grants	(1,945)	278	(926)	(2,593)	1,743	(1,490)	(2,340)
Insurance Reserve	(511)	16	(43)	(538)	17	(43)	(564)
Business Rates Reserve	(1,503)	1,503	(106)	(106)	106	(9,746)	(9,746)
New homes bonus	(509)	993	(1,104)	(620)	620	-	
Subtotal	(9,528)	5,244	(7,551)	(11,835)	4,884	(17,588)	(24,539)
Capital							
VAT shelter	(220)	16	-	(204)	27	-	(177)
RCCO	(54)	51	(147)	(150)	95	(895)	(950)
Capital reserves	(2,256)	856	(5,405)	(6,805)	1,494	(3,009)	(8,320)
Subtotal	(2,530)	923	(5,552)	(7,159)	1,616	(3,904)	(9,447)
TOTAL	(12,058)	6,167	(13,103)	(18,994)	6,500	(21,492)	(33,986)

The earmarked reserves balance from 2019/20 to 2020/21 has increased by £14,992 million.

The disclosure of earmarked reserves has been updated during 2020/21 to show clearly the reserves earmarked to fund the Council's Capital programme.

General reserves relate to monies earmarked for future budget support, provision for future maintenance and unavoidable delays In projects which will be delivered during the 2021/22 financial year.

In accordance with best practice, the grants reserve relates to external funding received for which no condition exists for repayment but has not yet been spent.

The Council's self insurance reserve meets insurance liabilities in respect of its obligations as an employer, liability to the public and for Council property. The level of the fund is reviewed once every 3 years by external advisors.

The Business Rates Reserve balance is not available for general use. This represents the Council's share of any surplus on the Collection Fund. This reserve has been set aside to absorb the timing difference in accounting for collection fund balances.

The VAT shelter reserve relates to income received as part of the housing stock transfer agreement. The receipts currently are earmarked to support capital spend, these receipts have now ceased.

13. Other Operating Expenditure

2019/20		2020/21
£000		£000
1,097	Parish council precepts	1,217
1,051	(Gains)/Losses on the disposal of non-current assets	22
-	Other income-fixed assets	(1,076)
2,148	TOTAL	163

14. Financing and Investment Income and Expenditure

2019/20	2020/21
£000	£000
503 Interest payable and similar charges	503
(2,257) Net interest on the net defined benefit liability / (asset)	(2,012)
3,600 Remeasurements of the net defined benefit liability/(asset)	3,032
(1,050) Income and Expenditure in relation to investment properties and change	es (88)
in their fair value	
(324) Interest receivable and similar income	(295)
22 (Gain) / loss on trading accounts	699
(265) Expected credit loss allowance	(176)
TOTAL	1,663

15. Taxation and Non Specific Grant Incomes

2019/20	2020/21
£000	£000
(8,520) Council tax income	(8,777)
(11,720) Non domestic rates	(7,274)
- Revenue Support Grant	- · ·
(3,283) Non-ringfenced government grants	(6,789)
(2,472) Capital grants and contributions	(2,242)
(25,995) TOTAL	(25,082)

16. Property, Plant and Equipment

Movements in 2020/21 Cost or Valuation At 1 April 2020 Additions Revaluation increases/ (decreases) recognised in the Revaluation Reserve	8000 9000 9000 9000 9000 9000 9000 9000 9000	Vehicles, Plant, Vehicles, Plant, 81,000 Furniture 980 & Equipment	6.1 Equipment &	8 00 Infrastructure 7 00 Assets	8 3 Community 5 18 Assets	900 344 107	9.00 Assets Under 1,574 Construction	Total Property, 2000** Total Property, 2000** 2000** 2000** Equipment
 Revaluation increases/ (decreases) recognised in the Surplus/Deficit on the Provision of Services 	(2,647)	-	-	-	-	58	-	(2,589)
 Derecognition - disposals 	-	(4)	-	-	-	-	-	(4)
Derecognition - other		-	-	-	-	-	-	-
Assets reclassified (to)/from Held For Sale	2,535	-	-	-	-	-	(2,535)	-
 Other movements in cost or valuation 	-	-	-	-	-		-	
at 31 March 2021	46,077	4,406	1,963	834	821	509	664	55,274
Accumulated Depreciation and Impairment	. \		()					42
o At 1 April 2020	(393)	(2,175)	(942)	(271)	-	-	-	(3,781)
Depreciation charge	(2,018)	(270)	(252)	(33)	-	-	-	(2,573)
 Depreciation written out to the Revaluation Reserve 	1,883	-	-	-	-	-	-	1,883
 Depreciation written out to the surplus/Deficit on the Provision of Services 	80	-	-	-	-	-	-	80
 Derecognition - disposals 	-	2	-	-	-	-	-	2
Derecognition - other	-	-	-	-	-	-	-	-
 Other movements in depreciation and impairment 	-	-	-	-	-	-	-	-
at 31 March 2021	(448)	(2,443)	(1,194)	(304)	-	-	-	(4,389)
Net Book Value at 31 March 2021 at 31 March 2020	45,629 48,782	1,963 2,011	769 1,021	530 563	821 819	509 344	664 1,625	50,885 55,165

Movements in 2019/20 Cost or Valuation At 1 April 2019 Additions Revaluation increases/ (decreases) recognised in the Revaluation Reserve Revaluation increases/	8 Other Land 8 41,692 348 161	Vehicles, Plant, Vehicles, Plant, 500 % Equipment	by Leased Plant &	B B Infrastructure 2 00 Assets	Community 600 Assets	£ 344	9.578 000 Assets Under 0.588 0 Construction	Total Property, 2000 Fquipment & Equipment
(decreases) recognised in the Surplus/Deficit on the Provision of Services	(384)	-	-	-	-	-	-	(384)
 Derecognition - disposals 	(1,078)	(103)	-	-	-	-	-	(1,181)
Derecognition - other	-	-	-	-	-	-	-	-
 Assets reclassified (to)/from Held For Sale 	-	-	-	-	-	-	-	-
 Other movements in cost or valuation 	8,436	-	496	-	-		(8,436)	496
at 31 March 2020	49,175	4,186	1,963	834	819	344	1,625	58,946
Accumulated Depreciation and Impairment								
o at 1 April 2019	(1,135)	(1,771)	(194)	(238)	-	-	-	(3,338)
Depreciation charge	(1,387)	(507)	(252)	(33)	-	-	-	(2,179)
 Depreciation written out to the Revaluation Reserve 	1,955	-	-	-	-	-	-	1,955
 Depreciation written out to the surplus/Deficit on the Provision of Services 	147	-	-	-	-	-	-	147
 Derecognition - disposals 	-	-	-	-	-	-	-	-
 Derecognition - other 	27	103	-	-	-	-	-	130
 Other movements in depreciation and impairment 	-	-	(496)	-	-	-	-	(496)
at 31 March 2020	(393)	(2,175)	(942)	(271)	-	-	-	(3,781)
Net Book Value								
at 31 March 2020	48,782	2,011	1,021	563	819	344	1,625	55,165
at 31 March 2019	40,557	2,294	1,273	589	816	344	8,579	54,452

Depreciation

The following useful lives and depreciation rates have been used in the calculation of depreciation:

- Other Land and Buildings 5-70 years
- Vehicles, Plant, Furniture & Equipment straight line on historic cost over 7 15 years or period of the lease
- Infrastructure straight line on historic cost over 25 years

Capital Commitments

At 31 March 2021, the Council entered into contracts for the construction or enhancement of Property, Plant and Equipment in 2020/21 and future years budgeted to cost £1,828,000, including £1,707,000 relating to disability adaptions, £11,000 relating to improvements at Victoria Park and £109,000 relating to Glover Street improvements. Similar commitments at 31 March 2020were £4,486,000, including £2,500,000 contribution to the Stafford Western Access Route, £1,046,000 relating to disability adaptions and £917,000 relating to improvements at Victoria Park.

Revaluations

The Council carries out a rolling programme that ensures that all Property, Plant and Equipment required to be measured at fair value is revalued at least every five years. Land and Buildings are subject to detailed valuations every 5 years. The valuations are carried out by the external valuer, Lambert Smith Hampton (Director TD Sandford BSc MRICS).

Valuations of land and buildings were carried out in accordance with the methodologies and bases for estimation set out in the professional standards of the Royal Institution of Chartered Surveyors.

The significant assumptions applied in estimating the fair values are:

- In respect of the Civic Centre the valuation is based on the assumption that the freehold title is vested with the Council, in spite of the fact they occupy the premises on a leasehold basis and pay a full market rent for the property.
- The apportionment between land and buildings has been undertaken in accordance with RICS Valuation Standards by deducting the value of the land for existing use from the valuation with the residual sum being the depreciable amount attributable to the building.
- In the appraisal of useful life regard is given to the Council's continuing use of the asset being equal to the physical and economic life of the building assuming a programme of reasonable maintenance.
- The Depreciated Replacement Cost (DRC) method has been applied to a significant number of the properties valued as these assets are rarely, if ever, sold and therefore can be classified as specialised properties where there is limited, if any, evidence of market transactions.

	පී Other Land and වී Buildings	Vehicles, Plant, B Furniture & G Equipment	ന് Leased Plant & G Equipment	# Infrastructure O Assets	# Community 6 Assets	æ 00 00 Surplus Assets	# Assets Under O Construction	Total Property, B Plant & Equipment
Carried at historical cost	-	1,964	769	530	821	-	664	4,748
valued at fair value as at:								
31 March 2017	390	-	-	-	_	-	-	390
31 March 2018	9	-	-	-	-	-	-	9
31 March 2019	3,758	-	-	-	-	-	-	3,758
31 March 2020	1,517	-	-	-	-	509	-	2,026
31 March 2021	39,955							39,955
Total Cost or Valuation	45,629	1,964	769	530	821	509	664	50,886

17. Heritage Assets

Reconciliation of the Carrying Value of Heritage Assets held by the Council

	సి 60 Civic Regalia	සී Art collection a පී Civic Offices	င္တာ Collections at O Heritage Sites	ප O Total Assets
Cost or Valuation				
1 April 2020	288	49	273	610
31 March 2021	288	49	273	610

	చి 00 Civic Regalia	සී Art collection at ම Civic Offices	⊕ Collections at O Heritage Sites	ా 6 Total Assets
	288	49	273	610
_	288	49	273	610

Cost or Valuation 1 April 2019 31 March 2020

18. Investment Properties

The Council holds four assets as investment properties let on long leases and therefore there are restrictions on disposal.

The first relates to land at Chell Road, Stafford. The asset is held solely for capital appreciation and there are no rentals or operating expenses receivable in relation to this asset. The asset value as at 31 March 2021 is £1.660 million, an increase in value of £60,000 since 31 March 2020. The land is leased to J Sainsburys plc on a long lease (125 years).

The second relates to shops at 47/49 Greengate Street, Stafford. The Council's interest has been valued at £0.0055 million, a decrease in the year of £700.

The third relates to land at Broad Street, Stafford which is leased to J Sainsbury Limited for a period of 99 years. The asset value as at 31 March 2021 is £0.360 million.

The fourth relates to land at Stafford Street, Stone which is leased to LMV Overseas Investments Limited for a period of 250 years. The Council's interest has been valued at £0.609 million

Fair Value Measurement of Investment Property

In estimating the fair value of the Council's investment properties, the highest and best use of the properties is their current use.

The fair value of the properties is based on Level 2 inputs in the fair value hierarchy. These have been based on the market approach using current market conditions and recent sales prices (where available to the market) and other relevant information for similar assets in the local authority area.

There have been no transfers between the levels of the fair value hierarchy and valuation techniques from those used in 2019/20.

The fair value of the Council's investment properties is measured annually at each reporting date. All valuations are carried out externally, in accordance with the methodologies and bases for estimation set out in the professional standards of the Royal Institution of Chartered Surveyors.

19. Intangible Assets

The Council accounts for its software as intangible assets, to the extent that the software is not an integral part of a particular IT system and accounted for as part of the hardware item of Property, Plant and Equipment. The intangible assets currently relate only to purchased licences as the council does not currently have any internally generated intangible assets.

All software is given a finite useful life, based on assessments of the period that the software is expected to be of use to the Council. The carrying amount of intangible assets is amortised on a straight-line basis.

Due to the low value of the Council's intangible asset amortisation a detailed disclosure of where the charge is made in the Comprehensive Income and Expenditure account is not required.

The movement on purchased Intangible Asset balances during the year is as follows:

2019/20 Total £000		2020/21 Total £000
I	Balance at start of year:	
176	Gross carrying amounts	60
(139)	Accumulated amortisation	(40)
37	Net carrying amount at start of year	20
	Additions:	
- [Purchases	-
(17)	Amortisation for the period	(12)
20	Net carrying amount at end of year	8
(Comprising:	
60 (Gross carrying amounts	60
(40)	Accumulated amortisation	(42)
20		18

The table below shows the amortisation profile of the intangible assets, where the carrying value of individual assets are above £100,000 they are detailed separately.

Carrying Amount 31 March 2020		Carrying Amount 31 March 2021				
£000	Remaining Amortisation Period	£000				
4	1 Year	8				
16	2 Years	-				
-	3 Years	-				
-	4 Years	-				
	5 Years	10_				
20	- -	18_				

The Council revalues intangible assets where there is an active market, however it is currently considered that there is no active market for the software held and they have consequently not been revalued.

20. Financial Instruments

Categories of Financial Instruments

The following categories of financial instrument are carried in the Balance Sheet:

	31 March 2020	31 March 2021	31 March 2020	31 March 2021	31 March 2020	31 March 2021	31 March 2020	31 March 2021	31 March 2020	31 March 2021
	2020		urrent	2021	2020		rent	2021	Total	Total
Financial Assets	Invest	ments	•	tors	Invest	ments	•	tors		
	£000	£000	£000	£000	£000	£000	£000	£000	£000	£000
Amortised cost:										
Short Term Investments	-	-	-	-	15,043	14,003	-	-	15,043	14,003
Cash & Cash Equivalents	-	-	-	-	23,571	28,084	-	-	23,571	28,084
Long Term Debtors	-	-	102	102	-	-	-	-	102	102
Trade Debtors	-	-	-	-	-	-	1,460	906	1,460	906
Available for Sale		-	-	-	-	-	-	-	•	-
Total financial assets	-	-	102	102	38,614	42,087	1,460	906	40,176	43,095
Non-financial assets	-	-	-	-	-	-	1,439	6,107	1,439	6,107
Total	-	-	102	102	38,614	42,087	2,899	7,013	41,615	49,202
	31 March 2020	31 March 2021	31 March 2020	31 March 2021	31 March 2020	31 March 2021	31 March 2020	31 March 2021	31 March 2020	31 March 2021
Financial Liabilities	Воино		urrent	litors	Current Borrowings Creditors			litoro	Total	Total
Financial Liabilities	£000	wings £000	£000	£000	£000	£000	£000	£000	£000	£000
Amortised cost	2000	2000	2000 	2000	2000 I	2000	2000 	2000	2000	2000
Trade Creditors	_	_	_	_	_	_	2,717	3,067	2,717	3,067
Finance Lease	_	_	2,049	1,788	_	_	252	261	2,301	2,049
Long Term Creditors	-	-	20	17	-	-	-	-	20	17
Total financial liabilities	-	-	2,069	1,805	-	-	2,969	3,328	5,038	5,133
Non-financial liabilities	-	-	-	-	-	-	9,578	14,385	9,578	14,385
Total	-	-	2,069	1,805	-	-	12,547	17,713	14,616	19,518

Reclassifications

There were no reclassifications during 2020/21

Financial Instruments Gains and Losses

The gains and losses recognised in the Comprehensive Income and Expenditure Statement in relation to financial instruments are made up as follows:

Incomo	Expense.	Gaine	and	Locene
income.	Expense.	Gairis	anu	LUSSES

income, Expense, Gains and Losses	2019/20		2020/21	
	ക് Surplus or Deficit on the O Provision of Services	ದಿ Other Comprehensive S Income and Expenditure	ക് Surplus or Deficit on the 9 Provision of Services	က္တီ Other Comprehensive O Income and Expenditure
Interest Revenue:				
Financial assets measured at amortised cost	(364)	-	(101)	
Total interest revenue	(364)	-	(101)	-
(Surplus) / deficit arising on revaluation of financial assets in Other comprehensive Income				
Net (gain)/loss for the year	(364)	-	(101)	-

There has been no change in the valuation technique used during the year for the financial instruments

The Fair Values of Financial Assets and Financial Liabilities that are not measured at Fair Value (but for which Fair Value disclosures are required)

All of the Council's financial assets and liabilities have been classified as and are held in the balance sheet at amortised cost. Their fair value can be assessed by calculating the present value of the cash flows that take place over the remaining life of the instruments (Level 2), using the following assumptions:

- Where an instrument has a maturity of less than 12 months or is a trade or other receivable the fair value is taken to be the carrying amount or the billed amount;
- The fair value of trade and other receivables is taken to be the invoiced or billed amount.

Mark to Model Valuation for Financial Instruments

All the financial assets are classed at amortised cost and held with Money Market Funds and Notice Accounts. The financial liabilities are held with PWLB and Market lenders. All of these investments and borrowings were not quoted on an active market and a Level 1 valuation is not available. To provide a fair value which provides a comparison to the carrying amount, the Council has used a financial model valuation provided by Link Asset Services. This valuation applies the Net Present Value approach, which provides an estimate of the value of payments in the future at todays terms as at the balance sheet date. This is a widely accepted valuation technique commonly used by the private sector. The Council's accounting policy is to use new borrowing rates to discount the future cash flows.

The fair values calculated are as follows:

31 March 2020			31 Marcl	า 2021
Carrying	Fair		Carrying	Fair
Amount	Value		Amount	Value
£000	£000	Financial Liabilities	£000	£000
2,717	2,717	Trade Creditors	3,067	3,067
252	252	Short Term Creditor - Finance Lease	261	261
20	20	Long Term Creditors	17	17
2,049	2,049	Other Long Term Liabilities - Finance Leases	1,788	1,788
5,038	5,038	Total Financial Liabilities	5,133	5,133

There is no difference in the fair value of liabilities as the instruments held at 31 March 2021 are valued at cost as this is a fair approximation of their value.

31 Marc	h 2020		31 March 2021	
Carrying Fair		Carrying	Fair	
Amount	Value		Amount	Value
£000	£000	Financial Assets	£000	£000
15,043	15,043	Fixed Term Deposits	14,003	14,003
23,571	23,571	Cash & Cash Equivalents	28,084	28,084
102	102	Long Term Debtors	102	102
1,460	1,460	Trade Debtors	906	906
40,176	40,176	Total Financial Assets	43,095	43,095

There is no difference in the fair value of financial assets as the instruments are held at amortised cost as this is a fair approximation of their value.

Short term debtors and creditors are carried at cost as this is a fair approximation of their value.

21. Inventories

The Council only carries stock as consumable stores and the balance carried is not material, therefore detailed disclosure notes of movements are not shown. At 31 March 2021 the balance of stocks held was £21,000, a decrease of £10,000 from the previous financial year.

22. Debtors

Short Term Debtors

31 March 2020 £000		31 March 2021 £000
388	Central Government	2,028
1,460	Trade Debtors	905
113	Pre Payments	306
113	Local taxation - Council Tax	1,027
391	Local taxation - NNDR	2,258
434	Other Receivables	489
2,899	.	7,013

The balances detailed above are net of impairment allowances. The amount of impairment allowance per category is set out below:

31 March	31 March
2020	2021
£000	£000
(77) Trade receivables	(67)
(415) Local taxation - Council Tax	(514)
(405) Local taxation - NNDR	(824)
(2,617) Other receivable amounts	(2,451)
(3,514)	(3,856)

The balances below set out the debtors for Local Taxation gross of any impairment allowance.

Debtors for Local Taxation - Council Tax

31 March		31 March
2020		2021
£000		£000
42	Less than three months	148
119	Three to six months	109
113	Six months to one year	85
254	More than one year	326
528		668

Debtors for Local Taxation - NNDR

31 March 2020 £000		31 March 2021 £000
151 Less tha	n three months	73
234 Three to	six months	137
206 Six mont	hs to one year	106
205 More tha	n one year	1,111
796		1,427

23. Cash and Cash Equivalents

The balance of Cash and Cash Equivalents is made up of the following elements:

31 March 2020 £000		31 March 2021 £000
£000	Current Assets	2000
6	Cash held by the Council	6
20,310	Cash & Cash Equivalents held by the Council	27,000
3,255	Bank current accounts	1,077_
23,571	Total Cash and Cash Equivalents	28,083

24. Assets Held For Sale

There were no assets held for sale as at 31 March 2021 (or 31 March 2020).

25. Short Term Creditors

31 March 2020 £000		31 March 2021 £000
3,731	Central Government	12,693
2,101	Local taxation - Council Tax	151
3,343	Local taxation - NNDR	368
2,717	Trade Payables	3,067
655	Other Payables	1,434
12,547	•	17,713

26. Provisions

Current Liabilities

The Council had no provisions which met the definition of current liabilities during the year.

Long Term Liabilities		Business Rates Appeals £000
Balance at	1 April 2020	2,693
Additional p	rovisions made	1,076
Amounts us	ed	(599)
Balance at	31 March 2021	3,170

The balance at 31 March 2021 reflects the Council's use of the provision for business rates appeals. The business rates provision was an estimate as detailed in note 4 to the accounts. It was included within long term liabilities as there was uncertainty on timing and amount.

27. Usable Reserves

31 March
2021
£000
(1,396)
(33,986)
(1,398)
(3,190)
(39,970)

Movements in the Council's usable reserves are detailed in the Movement in Reserves Statement and Notes 11 and 12.

28. Unusable Reserves

31 March	31 March
2020	2021
£000	£000
(21,756) Revaluation Reserve	(19,579)
 Available for Sale Financial Instruments Reserve 	-
(31,794) Capital Adjustment Account	(30,130)
46,100 Pensions Reserve	57,445
(102) Deferred Capital Receipts Reserve	(102)
(114) Collection Fund Adjustment Account	9,842
109 Accumulated Absences Account	183
(7,557) Total Unusable Reserves	17,659

Revaluation Reserve

The Revaluation Reserve contains the gains made by the Council arising from the increases in the value of its Property, Plant and Equipment. The balance is reduced when assets with accumulated gains are:

- revalued downwards or impaired and the gains are lost,
- used in the provision of services and the gains are consumed through depreciation, or
- disposed of and the gains are realised.

The Reserve contains only revaluation gains accumulated since 1 April 2007, the date that the Reserve was created. Accumulated gains arising before that date are consolidated into the balance on the Capital Adjustment Account.

	2019/20 £000			2020/21 £000
	(20,635)	Balance at 1 April		(21,756)
(3,584)		Upward revaluation of assets	(2,295)	
1,468		Downward revaluation of assets and impairment losses not charged to the Surplus/Deficit on the Provision of Services	3,291	
	(2,116)	(Surplus) or deficit on revaluation of non-current assets not posted to the Surplus or Deficit on the Provision of Services		996
724		Difference between fair value depreciation and historical cost depreciation	1,181	
271		Accumulated gains on assets sold or scrapped	-	
	995	Amount written off to the Capital Adjustment Account		1,181
-	(21,756)	Balance at 31 March	-	(19,579)

Available for Sale Financial Instruments Reserve

The Available for Sale Financial Instruments Reserve contains the gains made by the Council arising from increases in the value of its investments that have quoted market prices or otherwise do not have fixed or determinable payments. The balance is reduced when investments with accumulated gains are:

- revalued downwards or impaired and the gains are lost
- disposed of and the gains are realised

2019/20 £000		2020/21 £000
-	Balance at 1 April	-
-	Downward revaluation of investments not charged to the Surplus/Deficit on the Provision of Services	
-	Accumulated gains on assets sold (in CIE under Other Investment Income)	
-		-
	Balance at 31 March	

The 2018/19 Code of Practice on Local Authority Accounting has adopted IFRS 9 Financial Instruments. As a result of the implementation of IFRS 9, the Available for Sale Reserve was decommissioned and the balance written off to the investment held in the balance sheet as it was redeemed during 2018/19.

Capital Adjustment Account

The Capital Adjustment Account absorbs the timing differences arising from the different arrangements for accounting for the consumption of non-current assets and for financing the acquisition, construction or enhancement of those assets under statutory provisions. The Account is debited with the cost of acquisition, construction or enhancement as depreciation, impairment losses and amortisations are charged to the Comprehensive Income and Expenditure Statement (with reconciling postings from the Revaluation Reserve to convert current and fair value figures to a historical cost basis). The Account is credited with the amounts set aside by the Council as finance for the costs of acquisition, construction and enhancement.

The Account contains accumulated gains and losses on Investment Properties and gains recognised on donated assets that have yet to be consumed by the Council.

The Account also contains revaluation gains accumulated on Property, Plant and Equipment before 1 April 2007, the date that the Revaluation Reserve was created to hold such gains.

Note 11 provides details of the source of all the transactions posted to the Account, apart from those involving the Revaluation Reserve.

	2019/20 £000			2020/21 £000
	(30,813)	Balance at 1 April		(31,794)
		Reversal of items relating to capital expenditure debited or credited to the Comprehensive Income and Expenditure Statement:		
2,179		Charges for depreciation and impairment of non-current assets	4,330	
237		Revaluation losses on Property, Plant and Equipment	742	
17		Amortisation of intangible assets	12	
830		Revenue Expenditure Funded from Capital Under Statute	3,204	
1,051		Amounts of non-current assets written off on disposal or sale as part of the gains/loss on disposal to the Comprehensive Income and Expenditure Statement	2	
(1,050)		Fair Value of Investment Property	(88)	
	3,264	·		8,202
	(995)	Adjusting amounts written out of the Revaluation Reserve		(1,181)
<u>-</u>	(28,544)	Net written out amount of the cost of non-current assets consumed in the year	<u>-</u>	(24,773)
		Capital financing applied in the year:		
(454)		Use of the Capital Receipts Reserve to finance new capital expenditure	(1,900)	
(1,614)		Capital grants and contributions credited to the Comprehensive Income and Expenditure Statement that have been applied to capital financing	(1,292)	
(81)		Application of grants to capital financing from the Capital Grants Unapplied Account	(375)	
(356)		Statutory provision for the financing of capital investment charged against the General Fund	(352)	
(745)		Capital expenditure charged against the General Fund	(1,438)	
	(3,250)			(5,357)
- -	(31,794)	Balance at 31 March	- -	(30,130)

Pensions Reserve

The Pensions Reserve absorbs the timing difference arising from the different arrangements for accounting for post employment benefits and for funding benefits in accordance with statutory provisions. The Council accounts for post employment benefits in the Comprehensive Income and Expenditure Statement as the benefits are earned by employees accruing years of service, updating the liabilities recognised to reflect inflation, changing assumptions and investment returns on any resources set aside to meet the costs. However, statutory arrangements require benefits earned to be financed as the Council makes employer's contributions to pension funds or eventually pays any pensions for which it is directly responsible. The debit balance on the Pensions Reserve therefore shows a substantial shortfall benefits earned by past and current employees and the resources the Council has set aside to meet them. The statutory arrangements will ensure that funding will have been set aside by the time the benefits come to be paid.

2019/20 £000		2020/21 £000
56,145	Balance at 1 April	46,100
(12,013)	Remeasurements of the net defined benefit liability/(asset)	10,432
4,809	Reversal of items relating to retirement benefits debited or credited to the Surplus or Deficit on the Provision of Services in the Comprehensive Income and Expenditure Statement	3,535
(2,841)	Employers pensions contributions and direct payments to pensioners payable in the year	(2,622)
46,100	Balance at 31 March	57,445

Deferred Capital Receipts Reserve

The Deferred Capital Receipts Reserve holds the gains recognised on the disposal of non-current assets but for which cash settlement has yet to take place. Under statutory arrangements, the Council does not treat these gains as usable for financing new capital expenditure until they are backed by cash receipts. When the deferred cash settlement eventually takes place, amounts are transferred to the Capital Receipts Reserve.

2019/20 £000	2020/21 £000
(102) Balance at 1 April	(102)
 Transfer of deferred sale proceeds credited as part of the gain/loss on disposal to the Comprehensive Income and Expenditure Statement 	-
- Transfer to the Capital Receipts Reserve upon receipt of cash	-
(102) Balance at 31 March	(102)

Collection Fund Adjustment Account

The Collection Fund Adjustment Account manages the differences arising from the recognition of council tax and non-domestic rates income in the Comprehensive Income and Expenditure Statement as it falls due from council tax payers and business rates payers compared with the statutory arrangements for paying across amounts to the General Fund from the Collection Fund.

2019/20 £000		2020/21 £000
1,331	Balance at 1 April	(114)
(48)	Amount by which council tax income credited to the Comprehensive Income and Expenditure Statement is different from council tax income calculated for the year in accordance with statutory requirements	316
(1,397)	Amount by which non domestic rates income credited to the Comprehensive Income and Expenditure Statement is different from non domestic rates income calculated for the year in accordance with statutory requirements	9,640
(114)	Balance at 31 March	9,842

Accumulated Absences Account

The Accumulated Absences Account absorbs the differences that would otherwise arise on the General Fund Balance from accruing for compensated absences earned but not taken in the year, e.g. annual leave entitlement carried forward at 31 March. Statutory arrangements require that the impact on the General Fund Balance is neutralised by transfers to or from the Account.

	2019/20 £000			2020/21 £000
	102	Balance at 1 April		109
(102)		Settlement or cancellation of accrual made at the end of the preceding year	(109)	
109		Amounts accrued at the end of the current year	183	
	7	Amount by which officer remuneration charged to the Comprehensive Income and Expenditure Statement on an accruals basis is different from remuneration chargeable in the year in accordance with statutory requirements		74
-	109	Balance at 31 March		183

29. Cash flow Statement - Operating Activities

The cash flows for operating activities include the following items:

£000	2020/21 £000
(328) Interest received	(114)
503 Interest paid	503

The surplus or deficit on the provision of services has been adjusted for the following non-cash movements:

2019/20 £000	2020/21 £000
(2,179) Depreciation	(2,563)
(237) Impairments and downward valuations	(2,509)
(17) Amortisation	(12)
198 (Increase)/decrease in impairment for bad debts	(342)
(2,809) (Increase)/ decrease in Creditors	(7,588)
(639) Increase/(decrease) in Debtors	2,150
- Increase/(decrease) in Stock	(10)
(3,159) Movement in pension liability	2,418
(1,051) Carrying amount of non-current assets sold or derecognised	(2)
3,719 Other non-cash items charged to the net surplus or deficit on the provision of services	(389)
(6,174)	(8,847)

The surplus or deficit on the provision of services has been adjusted for the following items that are investing and financing activities:

2019/20 £000		2020/21 £000
-	Proceeds from the sales of Plant, Property and Equipment, investment property and intangible assets	1,056
2,472	Any other item for which the cash effects are investing or financing cash flows	2,241
2,472	•	3,297

30. Cash flow Statement - Investing Activities

The cash flows for investing activities include the following items:

2019/20 £000		2020/21 £000
2,294	Purchase of property, plant and equipment, investment property and intangible assets	1,893
36,000	Purchase of short-term and long-term investments	26,000
20	Other payments for investing activities	-
297	Proceeds from the sale of property, plant and equipment, investment property and intangible assets	(1,325)
(34,000)	Proceeds from short-term and long-term investments	(27,000)
(2,328)	Capital grants & receipts	(2,238)
2,283	Net cash flows from investing activities	(2,670)

31. Cash flow Statement - Financing Activities

The cash flows for financing activities include the following items:

2019/20 £000		2020/21 £000
256	Cash payments for the reduction of the outstanding liabilities relating to finance leases	255
1,575	Billing Authorities - Council Tax & NNDR adjustments	4,557
1,831	Net cash flows from financing activities	4,812

Reconciliation of Liabilities Arising from Financing Activities

	1 April 2020 £000	# Financing cash flows	Non-cash co Vodnisition Vodnisition	Other non sabueur	31 March 2021 £000	
Lease liabilities	2,321	(255)	-	-	2,066	
Total liabilities from financing	2,321	(255)	-	-	2,066	
activities	Non-cash o			changes		
			Non-cash c	hanges		
	1 April 2019 £000	# Financing 6 cash flows	Non-cash co Vodenisition Acquisition	Other non Seguary Cash Cochanges	31 March 2020 £000	
Lease liabilities	2019		Acquisition	Other non cash changes	2020	

32. Acquired and Discontinued Operations

There are no significant operations which were acquired or discontinued during the year.

33. Agency Services

The Council provides payroll services for Lichfield District Council but in line with the Council's materiality threshold, detailed disclosures are not shown.

34. Members Allowances

Members allowances paid during 2020/21 totalled £262,588.15 (2019/20 totalled £261,289.97). Further details are available on the Council's website.

35. Officers Remuneration

The remuneration paid to the Council's senior employees is as follows:

Senior Officers emoluments 2020/21 - salary is between £50,000 and £150,000 per year

Post Title		Salary, Fees m and Allowances	Benefits in ກ Kind	Pension ௯ Contribution	ო Total
Chief Executive		123,652	-	20,774	144,426
Head of Development		77,422	-	13,007	90,429
Head of Operations		66,521	5,638	11,172	83,331
Head of Human Resources and Property Services	(i)	72,684	5,638	12,211	90,533
Head of Law and Administration	(ii)	72,980	-	12,261	85,241
Head of Technology	(iii)	62,940	5,638	10,573	79,151
	, ,	476,199	16,914	79,998	573,111

Further notes with regard to the above statement include:

- (i) The Head of Human Resources and Property Services is responsible for the provision of services to other Local Authorities.
- (ii) The Head of Law and Administration is responsible for the provision of services and acting as Solicitor and Monitoring Officer for Cannock Chase Council.
- (iii) The Head of Technology is responsible for the provision of services to another Local Authority.

The Council operates a number of shared services with Cannock Chase District Council which operate on the basis of a lead authority. The posts set out below are responsible for the provision of services to the recipient authority:-

Post	Lead Authority	Recipient Authority
Head of Human Resources	Stafford Borough Council	Cannock Chase District Council
Head of Law & Administration	Stafford Borough Council	Cannock Chase District Council
Head of Technology	Stafford Borough Council	Cannock Chase District Council

In addition the Council also receives services from Cannock Chase District Council for provision of services to the recipient authority:-

Post	Lead Authority	Recipient Authority
Head of Finance	Cannock Chase District Council	Stafford Borough Council
Head of Governance &	Cannock Chase District Council	Stafford Borough Council
Corporate Services		

Senior Officers emoluments 2019/20 - salary is between £50,000 and £150,000 per year

Post Title	Salary, Fees to and Allowances	Benefits in ກ Kind	Pension Դ Contribution	ۍ Total
Chief Executive	126,096	-	20,246	146,342
Head of Development	75,350	-	12,659	88,009
Head of Operations	57,949	-	9,709	67,658
Head of Human Resources and Property Services	70,738	5,638	11,884	88,260
Head of Law and Administration	75,374	940	12,354	88,668
Head of Technology	61,290	5,638	10,291	77,219
	466,797	12,216	77,143	556,156

The number of other employees within the Council receiving more than £50,000 remuneration for the year (excluding employer's pension contributions) are:

2019/20 Number of	Hosted Service	2020/21 Number of
employees	Remuneration band	employees
-	£50,000 - £54,999	7
-	£55,000 - £59,999	-

The number of exit packages with total cost per band and total cost of the compulsory and other redundancies are set out in the table below:

Exit package cost band (including special payments)	compulsory Number of other package		ber of exit s by cost and	Total cost of exit packages in each band				
Council	2019/20	2020/21	2019/20	2020/21	2019/20	2020/21	2019/20 £000	2020/21 £000
£0 - £20,000	-	-	1	-	1	-	17	-
£20,001 - £40,000	-	-	-	-	-	-	-	-
£40,001 - £60,000	-	-	-	-	-	-	-	-
£60,001 - £80,000	-	-	1	-	1	-	67	-
£80,001 - £100,000	-	-	-	-	-	-	-	-
£100,001 - £150,000		-	-	-	-	-	-	-
TOTAL	-	-	2	-	2	-	84	

36. External Audit Costs

The auditors for 2020/21 financial year were appointed by the PSAA (Public Sector Audit Appointments). The Council has incurred the following costs in relation to the audit of the Statement of Accounts, certification of grant claims and to non-audit services provided by the Council's external auditors:

2019/20 £	2020/21 £
44,686 Fees payable to the Grant Thornton with regard to externa audit services carried out by the appointed auditor	64,723 (i)
16,898 Fees payable to the Grant Thornton for the certification of grant claims and returns for the year	12,000 (ii)
(4,860) Rebate from the Public Sector Audit Appointments during	the year -
<u>56,724</u> Total	76,723

- (i) This includes a scale fee for 20/21 of £40,186, a variations fee for 20/21 of £17,037 and a variation fee for the 19/20 audit of £7,500.
- (ii) This relates to grant fees in respect of the 19/20 certification of grant fees.

37. Grant Income & Precepts on the Collection Fund

The Council credited the following grants, contributions and donations to the Comprehensive Income and Expenditure Statement in 2020/21:

2019/20 £000		2020/21 £000
	Credited to Taxation and Non Specific Grant Income	
7,423	Collection Fund Income (council tax- council)	7,560
1,097	Collection Fund Income (council tax - parishes)	1,217
11,720	NNDR	(3,705)
-	Revenue Support Grant	-
3,265	New Homes Bonus Grant	3,230
-	Sales Fees and Charges Support Grant	1,175
-	Covid 19 Hardship Fund	107
-	Covid 19 LA Support Grant	1,737
-	Self Isolation Payments	68
-	Local Authority Discretionary Grant	170
	Business Rates New Burdens Grant	265
1,341	Disabled Facilities Grant	1,341
-	Disabled Facilities Grant Top Up	181
	Section 106 capital grants	58
	Contributions	662
-	Nursery Discount	107
-	Expanded Retail Discount	8,710
	Local Tax Income Compensation NNDR	730
	Local Tax Income Compensation Council Tax	44
	Pool Windfall Payment SCC	1,389
	Other grants	36
25,995		25,082
	Credited to Services	
20,597	Housing Benefit Subsidy	18,831
	Housing Benefit Administration Grant	244
173	Cost of Collection Allowance	172
95	DCLG Local Council Tax Scheme Grant	94
136	Discretionary Housing Payments	135
	Future High Street Fund	94
	Preventing Homelessness Grant	222
	Covid 19	63
39	Elections	-
-	Cyber Security Grant	250
	DCLG Complience & Enforcement	55
	DCLG Garden Communities Programme	360
	Domestic Abuse Grant	100
_	Covid Discretionary Grants	1,116
	ARG	888
	13* Business Payments LRSG-0	198
	Other grants	116
	Sub Total	22,938
,	Amounts not reported to management for decision making	,. 50
611	Sports Across Staffordshire (SASSOT)	422
22,503		23,360

Other grants shown in the tables above includes all grants received less than £50,000. The Council acts as the accountable body for the Sports Across Staffordshire spend which does not form part of the Council's core budget.

The Council has received a number of grants, contributions and donations that have yet to be recognised as income as they have conditions attached to them that will require the monies or property to be returned to the giver. The balances at the year-end are as follows:

(i) Current Liabilities

31 March 2020		31 March 2021
£000	Revenue Grants Receipts in Advance	£000
157	Sport England (SASSOT)	-
390	Other Local Authorities	-
588	Other	1,415_
1,135	Total	1,415

(ii) Long Term Liabilities

31 March		31 March
2020		2021
£000	Capital Grants Receipts in Advance	£000
2,808	Section 106 Developers capital contributions	2,842
2,808	Total	2,842

The Council does not hold a donated assets account.

38. Related Parties

The Council is required to disclose material transactions with related parties, that is bodies or individuals that have the potential to control or influence the Council or to be controlled or influenced by the Council. Disclosure of these transactions allows readers to assess the extent to which the Council might have been constrained in its ability to operate independently or might have secured the ability to limit another party's ability to bargain freely with the Council.

Central Government

Central government has significant influence over the general operations of the Council as it is responsible for providing the statutory framework within which the Council operates, provides the majority of its funding in the form of grants and prescribes the terms of many of the transactions that the Council has with other parties (e.g. council tax bills, housing benefits). Grants received from government departments are set out in Note 37 Grant Income and Precepts on the Collection Fund.

Members

Members of the Council have direct control over the Council's financial and operating policies. The total of members allowances paid in 2020/21 is shown in Note 34. Details of Members' interest are recorded in the Register of Members' Interest maintained by the Council. During 2020/21 there were no significant works and services commissioned from companies in which members had an interest.

Officers

During 2020/21 there were no significant works or services commissioned from companies in which senior officers had an interest.

Other Public Bodies (subject to common control by central government)

There are no transactions with other public bodies in 2020/21 that are required to be disclosed.

Entities Controlled or Significantly Influenced by the Council

As part of the shared services with Cannock Chase District Council, Stafford Borough Council paid £2.421 million for Cannock Chase District Council hosted services and received £1.247 million for services hosted at Stafford.

39. Capital Expenditure and Capital Financing

The total amount of capital expenditure incurred in the year is shown in the table below (including the value of assets acquired under finance leases), together with the resources that have been used to finance it. Where capital expenditure is to be financed in future years by charges to revenue as assets used by the Council, the expenditure results in an increase in the Capital Financing Requirement (CFR), a measure of the capital expenditure incurred historically by the Council that has yet to be financed. The CFR is analysed in the second part of this note.

£000 5,142	Opening Capital Financing Requirement	£000 4,786
	Capital Investment	
	Property, Plant and Equipment	1,800
830	Revenue Expenditure Funded from Capital under Statute	3,204
	Sources of finance	
(454)	Capital receipts	(1,899)
(1,695)	Government grants and other contributions	(1,667)
	Sums set aside from revenue:	
, ,	Direct revenue contributions	(1,438)
(356)	Minimum Revenue Provision (MRP)	(352)
4,786	Closing Capital Financing Requirement	4,434
2019/20 £000		2020/21 £000
	Explanation of movements in year	
(356)	Increase/(Decrease) in underlying need to borrowing	(352)
	(unsupported by government financial assistance)	
-	Assets acquired under finance leases	-
(356)	Increase/(decrease) in Capital Financing	(352)
	Requirement	

2020/21

40. Leases

Council as Lessee

2019/20

Finance Leases

The Council has acquired its administrative building under a finance lease. It has also acquired a number of assets under finance assets for vehicles.

The administrative building assets is carried as Property, Plant and Equipment in the Balance Sheet, and the vehicles as Leased Plant and Equipment at the following net amounts:

31 March	31 March
2020	2021
£000	£000
2,312 Other Land and Buildings	2,030
1,021 Leased Plant & Equipment	769
3,333	2,799

The Council is committed to making minimum payments under the leases comprising settlement of the long-term liability for the interest in the property acquired by the Council and finance costs that will be payable by the Council in future years while liability remains outstanding. The minimum lease payments are made up of the following amounts:

31 March 2020 £000		31 March 2021 £000
	Finance lease liabilities (net present value of minimum lease payments):	
252	current	261
2,049	non-current	1,789
4,529	Finance costs payable in future years	4,394
6,830	Minimum lease payments	6,444

The minimum lease payments will be payable over the following periods:

31 March 2020			31 Marcl	า 2021
Minimum Finance			Minimum	Finance
Lease Lease			Lease	Lease
Payments Liabilities			Payments I	-iabilities
£000	£000		£000	£000
386	252	Not later than one year	386	261
1,107	648	Later than one year and not later than five years	904	466
5,337	1,401	Later than five years	5,153	1,322
6,830	2,301	•	6,443	2,049

The minimum lease payments do not include rents that are contingent on events taking place after the lease was entered into, such as adjustments following rent reviews. In 2020/21 £368,919 contingent rents were payable by the Council (2019/20 £368,919).

The Council has sub-let some of the office accommodation held under this finance lease. At 31 March 2021 the minimum payments expected to be received under non-cancellable sub-leases were £936,705 (£1,107,430 at 31 March 2020).

Operating Leases

The Council does not have any assets held under operating leases.

Council as Lessor:

Finance Leases

The Council has a number of assets that are leased to third parties on long leases, The Council does not receive any rentals and the land values are carried as Investment Assets in the Balance Sheet.(see note 18).

Operating Leases

The Council leases out property and equipment under operating leases for the following purposes:

• for economic development purposes to provide suitable affordable accommodation for local businesses and the voluntary sector

The future minimum lease payments receivable under non-cancellable leases in future years are:

31 March	31 March
2020	2021
£000	£000
119 Not later than one year	117
389 Later than one year and not later than five years	356
277 Later than five years	191
785	664

The minimum lease payments receivable do not include rents that are contingent on events taking place after the lease was entered into, such as adjustments following rent reviews. There were no contingent rents receivable for either 2020/21 or 2019/20.

41. Impairment Losses

During 2020/21 the Council has recognised no impairment losses other than movements in valuation as part of the planned valuation programme and capital expenditure incurred.

42. Termination Benefits

The Council did not terminate the contracts of any Council employees in 2020/21 so did not incur any liabilities (£84,000 in 2019/20). The number of exit packages and total cost per band are set out in Note 35.

43. Defined Benefit Pension Schemes

Participation in Pension Schemes

As part of the terms and conditions of employment of its officers, the Council makes contributions towards the cost of post employment benefits. Although these benefits will not actually be payable until employees retire, the Council has a commitment to make the payments that needs to be disclosed at the time that employees earn their future entitlement.

The Council participates in The Local Government Pension Scheme, administered locally by Staffordshire County Council. This is a funded defined benefit final salary scheme, meaning that the Council and employees pay contributions into a fund, calculated at a level intended to balance the pensions liabilities with investment assets.

The Staffordshire Pension Fund is operated under the regulatory framework for the Local Government Pension Scheme and the governance of the scheme is the responsibility of the pensions committee of Staffordshire County Council. Policy is determined in accordance with the Pensions Fund Regulations.

The principal risks to the Council of the scheme are the longevity assumptions, statutory changes to the scheme, structural changes to the scheme (i.e. large scale withdrawals from the scheme), changes to inflation, bond yields and the performance of the equity investments held by the scheme. These are mitigated to a certain extent by the statutory requirements to charge to the General Fund, the amounts required by statute as described in the accounting policies note.

During 2017/18 the Council outsourced its Leisure service to a new provider, Freedom Leisure. As part of this the pension contributions were based on a pass through arrangement through Stafford Borough Council, As the pension contributions are fixed the ultimate liability remains with the Council and therefore the figures set out below include the transferred employees.

Transactions Relating to Post-employment Benefits

The Council recognises the cost of retirement benefits in the reported cost of services when they are earned by employees, rather than when the benefits are eventually paid as pensions. However, the charge the Council is required to make against council tax is based on the cash payable in the year, so the real cost of post-employment/retirement benefits is reversed out of the General Fund via the Movement in Reserves Statement. The following transactions have been made in the Comprehensive Income and Expenditure Statement and the General Fund Balance via the Movement in Reserves Statement during the year.

<i>-</i> y	2019/20 £000		2020/21 £000
		Comprehensive Income and Expenditure Statement	
		Service Cost	
	•	Current service cost	2,515
_		Past service cost (including curtailments)	
	3,466	Total Service Cost	2,515
		Financing and Investment Income and Expenditure	
	(2,257)	Interest income on scheme assets	(2,012)
_		Interest cost on defined benefit obligation	3,032
	1,343	Total Net Interest	1,020
-	4,809	Total Post Employment Benefit Charged to the	3,535
		(Surplus) or Deficit on the Provision of Services	
		Remeasurements of the Net Defined Liability Comprising:	
	8,013	Return on plan assets excluding amounts included in net interest	(21,766)
	(5,696)	Actuarial (gains) / losses arising from changes in demographic assumptions	1,861
		Actuarial (gains) / losses arising on changes in financial assumptions	31,575
	(2,871)	Other	(1,238)
-	(12,013)	Total remeasurements recognised in other comprehensive income	10,432
-	(7,204)	Total Other Post Employment Benefit Charged to	13,967
=		the Comprehensive Income and Expenditure Statement	
		Movement in Reserves Statement	
	(4,809)	Reversal of net charges made to the (surplus) or deficit on the provision of Services	(3,535)
	2,841	Employers Contributions Payable to the Scheme	2,623

Freedom Leisure contributions to the scheme during the year were approximately £230,000

Pensions Assets and Liabilities Recognised in the Balance Sheet

The amount included in the Balance Sheet arising from the Council's obligation in respect of its defined benefit plans is as follows:

31 March	31 March
2020	2021
£000	£000
(86,743) Fair value of employer assets	(112,131)
129,427 Present value of funded liabilities	162,571
3,416 Present value of unfunded liabilities	3,674
46,100 Net Liability arising from the Defined Benefit Obligation	54,114

Reconciliation of the Movements in the Fair Value of Scheme Assets

2019/20 £000		2020/21 £000
95,178	Opening fair value of scheme assets	86,743
2,257	Interest income	2,012
	Remeasurement gain/(loss)	
(8,013)	Return on plan assets excluding the amounts included in net interest	21,766
1,650	Contributions from employer	5,953
502	Contributions from employees into the scheme	482
	Benefits paid	(4,825)
86,743	Closing Fair Value of Scheme Assets	112,131

Reconciliation of Present Value of Scheme Liabilities (Defined Benefit Obligation)

2019/20 £000		2020/21 £000
150,132	Opening fair value of scheme liabilities	132,843
3,466	Current service cost	2,515
3,600	Interest cost	3,032
502	Contributions from scheme participants	482
	Remeasurement (gains)/losses:	
(5,696)	Actuarial (gains)/losses arising from changes in demographic assumptions	1,861
(11,459)	Actuarial (gains)/losses arising from changes in financial assumptions	31,575
(2,871)	Other	(1,238)
-	Past service cost	-
	Benefits paid	(4,825)
132,843	Closing Fair Value of Scheme Liabilities	166,245

Local Government Pension Scheme Assets comprised:

	Period Ended 31 March 2020			Period Ended 31 March 2021				
	Auoted Prices on a Active	چ Quoted Prices O not in Active O Markets	0003 Ootal	က္က Percentage O Total of Asset	a Quoted Prices on in Active on Markets	B. Quoted Prices on not in Active Markets	O003 Ootal	က္က Percentage O Total of Asset
Equity Securities	2 247		2 247	40/	4.000		4.000	40/
Consumer Manufacturing	3,217 3,474	- -	3,217 3,474	4% 4%	4,360 4,679	-	4,360 4,679	4% 4%
Energy and utilities	1,160	-	1,160	1%	1,239	_	1,239	1%
Financial Institutions	3,067	_	3,067	4%	3,958	<u>-</u>	3,958	4%
Health and Care	2,713	_	2,713	3%	2,820	_	2,820	3%
Information Technology	2,114	-	2,114	2%	4,798	_	4,798	4%
Other	75	-	75	0%	121	-	121	0%
Debt Securities Investment grade	6,980	-	6,980	8%	7,744	-	7,744	7%
Private Equity All	-	3,614	3,614	4%	-	4,859	4,859	4%
Real Estate UK Property	-	8,549	8,549	10%	-	8,589	8,589	8%
Investment Funds and Unit Trusts								
Equities	36,995	-	36,995	43%	53,868	-	53,868	47%
Bonds	7,290	-	7,290	8%	7,463	-	7,463	7%
Hedge Funds	-	1,544	1,544	2%	-	424	424	0%
Infrastructure Other	-	- 4,485	- 4,485	0% 5%	-	45 5,336	45 5,336	0% 5%
	-	4,403	4,405	J /0	-	3,330	5,550	J /0
Cash and Cash Equivalents All	1,466	-	1,466	2%	1,828	-	1,828	2%
Total Assets	68,551	18,192	86,743	100	92,878	19,253	112,131	100

Basis for Estimating Assets and Liabilities

Liabilities have been assessed on an actuarial basis using the projected unit credit method, an estimate of the pensions that will be payable in future years dependent on assumptions about mortality rates, salary levels etc. The Local Government Pension Scheme liabilities have been assessed by Hymans Robertson, an independent firm of actuaries, estimates for the County Council operated Fund are based on the latest full valuation of the scheme as at 1 April 2020.

The significant assumptions used by the actuary have been:

2019/20	Mortality assumptions	2020/21
	Longevity at 65 for current pensioners:	
21.2	Men	21.4
23.6	Women	24.0
	Longevity at 65 for future pensioners:	
22.1	Men	22.5
25.0	Women	25.7
	Rate of Inflation	
2.3%	Rate of increase in salaries	3.25%
1.9%	Rate of increase in pensions	2.85%
2.3%	Rate for discounting scheme liabilities	2.00%

The estimation of the defined benefit obligations is sensitive to the actuarial assumptions set out in the table above. The sensitivity analyses below have been determined based on reasonably possible changes of the assumptions occurring at the end of the reporting period and assumes for each change that the assumption analysed changes while all other assumptions remain constant. The assumptions in longevity, for example, assume that life expectancy increases or decreases for men and women. In practice, this is unlikely to occur, and changes in some of the assumptions may be interrelated. The estimations in the sensitivity analysis have followed the accounting policies for the scheme, i.e. on an actuarial basis using the projected unit credit method. The methods and types of assumptions used in preparing the sensitivity analysis below did not change from those used in 2019/20.

Change in Assumption at 31 March 2021	Approximate % Increase to Employee Liability	က္ဆီ Approximate S Monetary Value
0.5% decrease in real discount rate	9%	15,371
0.5% increase in the salary increase rate	1%	1,426
0.5% increase in the pension increase rate	8%	13,629

a 0

Impact on the Council's Cash Flows

The objectives of the scheme are to keep employers' contributions at as constant a rate as possible. The County Council has agreed a strategy with the scheme's actuary to achieve a funding strategy to recoup the past deficit over the next 20 years. Funding levels are monitored on an annual basis. The next triennial valuation is due to be completed in March 2022.

The scheme will need to take account of the national changes to the scheme under the Public Pensions Services Act 2013. Under the Act, the Local Government Pension Scheme in England and Wales and the other main existing public service schemes may not provide benefits in relation to service after 31 March 2014 (or service after 31 March 2015 for other main existing public service pension schemes in England and Wales). The Act provides for scheme regulations to be made within a common framework, to establish new career average revalued earnings schemes to pay pensions and other benefits to certain public servants.

The Council anticipates to pay £1,478,000 expected contributions to the scheme in 2021/22. This includes contributions made by Freedom Leisure outlined above.

The weighted average duration of the defined benefit obligation for the funding scheme members for 2020/21 is 19 years. (2019/20 19 years).

44. Contingent Liabilities

Municipal Mutual Insurance

Under the Municipal Mutual Insurance Limited Scheme of Arrangement, the Council has a potential claw-back should there be a deficit in the winding up of the company. An initial payment was made in 2013/14 for £65,000 based on a 15% levy notice, in 2015/16 a further creditor provision of £45,947 has been made to increase to a 25% levy. As there is no certainty on the remaining liability this has been left as a contingent liability. It is the view of the Board at 31 March 2021 that a solvent run off of the Company's business cannot be guaranteed.

Local Authority Mortgage Scheme

The Council advanced in 2011/12 £2m with Lloyds Banking Group as part of the Local Authority Mortgage Scheme. This scheme was aimed at first time buyers and the advance reflects the Council's share of financial assistance through the provision of an indemnity. Lloyds Bank plc required a five year deposit from the Council to match the five year life of the indemnity. The deposit has now been returned but the liability against default will remain until at least 5 years after the date each mortgage completed.

There were 78 completed loans with an estimated indemnity amount of £1,658,096. At 31 March 2021 there are 6 of the original completed loans remaining with an estimated indemnity amount of £151,161.

45. Contingent Assets

There are no contingent assets at 31 March 2021.

46. Nature and Extent of Risks Arising from Financial Instruments

The Council's activities expose it to a variety of financial risks:

- credit risk the possibility that other parties might fail to pay amounts due to the Council
- liquidity risk the possibility that the Council might not have funds available to meet its commitments to make payments
- market risk the possibility that financial loss might arise for the Council as a result of changes in such measures as interest rates and stock market movements.

Overall procedures for managing risks

The Council's overall risk management procedures focus on the unpredictability of financial markets, and implementing restrictions to minimise these risks.

Risk management is carried out by a central treasury section, under policies approved by the Council in the annual treasury management strategy. The Council provides written principles for overall risk management, as well as written policies (covering specific areas, such as interest rate risk, credit risk and the investment of surplus cash.)

Credit Risk

Credit risk arises from deposits with banks and financial institutions, as well as credit exposures to the Council's customers.

This risk is minimised through the Annual Investment Strategy, which requires that deposits are not made with financial institutions unless they meet identified minimum credit criteria, in accordance with the Fitch, Moody's and Standard & Poors Credit Rating Services. The Annual Investment Strategy also considers maximum amounts and time limits with a financial institution located in each category.

The Annual Investment Strategy for 2020/21 was approved by Full Council on 28 January 2020 and is available on the Council's website.

Credit Risk Management Practices

The Council's credit risk management practices are set out in the Annual Investment Strategy. The key elements are:

- It requires that deposits are not made with financial institutions unless they meet identified minimum credit criteria, in accordance with the Fitch, Moody's and Standards & Poors Credit Rating Services.
- sets out maximum amounts and time limits with a financial institution located in each category.

The credit criteria in respect of financial assets held by the Council are detailed below:

This Council uses the creditworthiness service provided by Link Asset Services. This service uses a sophisticated modelling approach with credit ratings from all three ratings agencies - Fitch, Moodys and Standard and Poors, forming the core element. However, it does not rely solely on the current credit ratings of counterparties but also uses the following as overlays.

- credit watches and credit outlooks from credit rating agencies;
- sovereign ratings to select counterparties from only the most creditworthy countries
- Credit Default Swaps spreads to give early warning of likely changes in credit ratings

Customers for goods and services are assessed taking into account their financial position, past experience and other factors, with individual credit limits being set in accordance with internal ratings in accordance with parameters set by the Council.

Due to the nature of the financial assets held by the Council it is considered that the credit risk is low. Set out below is the key overview of financial assets held, an assessment of their credit risk and methodology for calculation of credit loss:

Long Term Debtors

These relate to loans which are a charge on property therefore no credit losses are calculated or defaults and write offs have taken place.

Investments

This category includes Money Market Funds, Fixed Term deposits and Cash held at bank. Recent experience has shown that it is rare for such entities to be unable to meet their commitments. To date there has been no default or write off in relation to this category of financial asset.

Short Term Debtors

The short term debtors are split into two elements being non financial assets and financial assets. The non financial assets relate to transactions with the Government, Local authorities and statutory debt. For transactions with government and local authorities no loss allowance is calculated on these elements. For statutory debt loss allowance is calculated based on historic experience which has remained unchanged.

The financial assets primarily relate to sundry debtors and capital payments due. The criteria in relation to these assets are set out below:

- The Council's definition of default is that the counterparty has failed to make the payment and all enforcement action has been unsuccessful
- Debts are written off by the Council where the debt is greater than 6 years old, or where all enforcement has been unsuccessful. Debts below £2,500 are authorised by the Head of Finance and above that value by Council.
- In determining the expected credit losses this is based on experience of default and uncollectability over the last five years based on a lifetime expected credit loss model. There has been no material impact of adopting a forward looking model or changes in the estimation technique.

Amounts Arising from Expected Credit Losses

The Council has assessed its investments and concluded that the expected credit loss is not material therefore no allowances have been made.

A summary of the credit quality of the Council's investments at 31 March 2021 is shown below, along with the potential maximum exposure to credit risk, based on experience of default and uncollectability.

Estimated

	Lowest Long Term Rating	Principal Balance at 31 March 2021 £000	Historical Exper- ience of Default £000	maximum exposure to default and uncollect- ability at 31 March 2021 £000
Deposits with Banks and				
Financial Institutions				
Aberdeen Standard MMF *	AAA	6,000	0.000%	-
Federated Investors (UK) MMF *	AAA	6,000	0.000%	-
Invesco MMF*	AAA	4,000	0.000%	-
Deutsche MMF*	AAA	1,000	0.000%	-
Morgan Stanley MMF*	AAA	1,000	0.000%	-
Handelsbanken Plc Call Ac	AA-	6,000	0.000%	-
Landesbank Hessen-Thueringen Girozentrale (Helaba)	Α	5,000	0.007%	-
Landesbank Hessen-Thueringen Girozentrale (Helaba)	Α	1,000	0.023%	-
National Westminster Bank Plc (RFB)	Α	2,000	0.015%	-
Bank of Scotland Plc (RFB)	A+	3,000	0.002%	-
Santander UK Plc 180 Notice Ac	Α	6,000	0.023%	1
Total		41,000		1

^{*} Money Market Fund

The historic rates of default are from the following agencies as set out below: -

Agency	Years
Fitch	1990 - 2020
Moody's	1983 - 2020
Standard and Poors	1981 - 2020

No credit limits were exceeded during the reporting period and the Council does not expect any losses from non-performance by any of its counterparties in relation to deposits and bonds.

In relation to Expected Credit Losses for debtors, the Council does not generally allow extended credit for customers, but some of the current balance is past its due date for payment.

Trade debtors are based on lifetime expected credit losses. The trade debtors expected credit losses have been calculated based on debt type and recovery stage of debt. The expected credit loss is approximately £67,000. (2019/20 £77,000)

Collateral and Other Credit Enhancements

During the period the Council held no collateral as security.

Liquidity Risk

The Council manages its liquidity position through the risk management procedures above (the setting and approval of prudential indicators and the approval of the treasury and investment strategy reports), as well as through a comprehensive cash flow management system, as required by the CIPFA Code of Practice. This seeks to ensure that cash is available when needed.

The Council has ready access to borrowings from the money markets to cover any day to day cash flow need, and the PWLB and money markets for access to longer term funds. The Council is also required to provide a balanced budget through the Local Government Finance Act 1992, which ensures sufficient monies are raised to cover annual expenditure. There is therefore no risk that it will be unable to raise finance to meet its commitments under financial instruments.

All sums owing £41.0m are due to be paid in less than one year.

Refinancing and Maturity Risk

The Council maintains a debt and investment portfolio. Whilst the cash flow procedures above are considered against the refinancing risk procedures, longer term risk to the Council relates to managing the exposure to replacing the financial instruments as they mature. This risk relates to both the maturing of longer term financial liabilities and longer term financial assets.

The approved treasury indicator limits for the maturity structure of debt and the limits on investments placed for greater than one year in duration are the key parameters used to address this risk. The Council approved treasury and investment strategies address the main risks and the central treasury section address the operational risks within the approved parameters. This includes:

- monitoring the maturity profile of financial liabilities and amending the profile through either new borrowing or the rescheduling of the existing debt; and
- monitoring the maturity profile of investments to ensure sufficient liquidity is available for the Council's day
 to day cash flow needs, and the spread of longer term investments provide stability of maturities and returns
 in relation to the longer term cash flow needs.

The maturity of financial liabilities is as follows:

31 March 2020 £000		31 March 2021 £000
254	Less than one year	261
263	Between one and two years	208
392	Between two and five years	258
1,415	More than five years	1,322
2,324		2,049

All trade and other payables are due to be paid in less than one year.

Market Risk

Interest Rate Risk

The Council is exposed to risk in terms of its exposure to interest rate movements on its borrowings and investments. Movements in interest rates have a complex impact on the Council. For instance, a rise in interest rates would have the following effects:

- borrowings at variable rates the interest expense charged to the Surplus or Deficit on the Provision of Services will rise
- borrowings at fixed rates the fair value of the borrowings will fall (no impact on revenue balances)
- investments at variable rates the interest income credited to the Surplus or Deficit on the Provision of Services will rise
- investments at fixed rates the fair value of the assets will fall (no impact on revenue balances)

Borrowings are not carried at fair value, so nominal gains and losses on fixed rate borrowings would not impact on the Surplus and Deficit on the Provision of Services or Other Comprehensive Income and Expenditure. However, changes in interest payable and receivable on variable rate borrowings and investments will be posted to the Surplus or Deficit on the Provision of Services and affect the General Fund Balance. Movements in the fair value of fixed rate investments that have a quoted market price will be reflected in Other Comprehensive Income and Expenditure.

The Council has a number of strategies for managing interest rate risk. The Annual Treasury Management Strategy draws together the Council's prudential and treasury indicators and its planned treasury operations, including an expectation of interest rate movements. From this Strategy a treasury indicator is set which provides maximum limits for fixed and variable interest rate exposure. The finance department monitor market and forecast interest rates within the year to adjust exposures appropriately. For instance during periods of falling interest rates, and where economic circumstances make it favourable, fixed rate investments may be taken for longer periods to secure better long term returns, similarly the drawing of longer term fixed rates borrowing would be postponed.

If all interest rates had been 1% higher (with all other variables held constant) the financial effect would be:

	£000
Increase in interest payable on variable rate borrowings	-
Increase in interest receivable on variable rate investments	479
Impact on Surplus or Deficit on the Provision of Services	479

The fair values for fixed assets have been calculated at carrying value as the instruments are held for less than 1 year and the difference in rates is not material.

The impact of a 1% fall in interest rates would be as above but with the movements being reversed.

Price Risk

The Council has not invested in any equity shares and therefore has no exposure to price risk.

Foreign Exchange Risk

The Council has no financial assets or liabilities denominated in foreign currencies and thus has no exposure to loss arising from movements in exchange rates.

47. Heritage Assets Five Year Summary of Transactions

There have been no acquisitions or disposals of the Council's heritage assets in the five year period ended 31 March 2021.

48. Heritage Assets: Further Information on the Collections Held

Civic Regalia

The Council's Civic Regalia includes items such as civic chains and items in connection with civic duties. There is also a collection of silverware and other items given to the Council on various occasions. Items are held and governed under Council regulations and procedures governing all Council assets.

Art Collection at Civic Offices

The Collection contains paintings and Coats of Arms and China held at the Civic Offices. In addition the Council owns a painting by Matthew Craddock which was donated by Sir Hugh Fraser of Bradshaw.

Art Collection at Heritage Sites

Statue of Izaak Walton

The statue of Izaak Walton was presented to the people of Stafford by the Staffordshire Newspaper to commemorate the Second Millennium. The statue depicts Izaak Walton in an angling repose on the banks of the River Sow.

• Collection at the Ancient High House Museum

The Ancient High House Museum opened in 1987 following extensive restoration work. The museum currently houses the museum of the Staffordshire Yeomanry and exhibitions are staged throughout the year reflecting Stafford's history.

The Collection covers items reflecting the social context of the building including furniture, decorative art, tools and utensils from the late Tudor period up until the Edwardian/Georgian age. It includes 5,000 photographic slides, posters and 18th and 19th Century Wallpaper. The Collection also included an intricately carved 16th Century coat of arms which was presented to the Corporation of Stafford by Mayor William Feake in 1677, and a picture of Thomas Sidney, one of only three Staffordians to become Mayor of London.

Collection at Izaak Walton Cottage

The Izaak Walton Cottage Museum opened in its current form in 1990 and houses exhibits dedicated to social history interpreting the life and times of Izaak Walton on the ground floor and angling artefacts and Izaak's written works on the first floor. There are approximately 350 objects and 200 photographs in the Collection.

• First Edition of the Compleat Angler by Izaak Walton

Izaak Walton's book, The Compleat Angler, was first published on 9 May 1653 and is arguably the most important book in Old English style, having gone through over 600 editions since the author's death. Besides angling advice, the book expounds a philosophy for life which has value and relevance today.

49. Trust Funds

The Council acts as custodian trustee for two charities. As a custodian trustee, the Council holds the property but takes no decisions on its use. The funds do not represent the assets of the Council and therefore they have not been included in the Balance Sheet.

	Іпсоте	Expenditure	Assets	Liabilities
2020/21	£000	£000	£000	£000
Sidney's	0.272	-	5.426	-
Izaak Walton	-	-	0.102	-
Total	0.272	-	5.528	-

The amounts for 2020/21 are shown in £000, the comparator is shown in £'s.

	Income	Expenditure	Assets	Liabilities
2019/20	£	£	£	£
Sidney's	266	_	5,426	-
Izaak Walton	-	-	102	-
Total	266	-	5,528	-

50. Events After The Balance Sheet Date

The Statement of Accounts was authorised for issue by the Chief Accountant on 24 September 2021. Events taking place after this date are not reflected in the financial statements or notes. Where events taking place before this date provided information about conditions existing at 31 March 2021, the figures in the financial statements and notes have been adjusted in all material respects to reflect the impact of this information.

COLLECTION FUND INCOME AND EXPENDITURE ACCOUNT

The Collection Fund (England) is an agent's statement that reflects the statutory obligation for billing authorities to maintain a separate Collection Fund. This statement shows the transactions of the billing authority in relation to the collection from taxpayers and distribution to local authorities and the Government of Council Tax and Non Domestic Rates.

The Council has a statutory requirement to operate a Collection Fund as a separate account to the General Fund. The purpose of the Collection Fund therefore, is to isolate the income and expenditure relating to Council Tax and National Non Domestic Rates. The administrative costs associated with the collection process are charged to the General Fund.

Collection Fund (surpluses) / deficits for Council Tax declared by the billing authority on 15 January each year, are apportioned to the relevant precepting authorities in the subsequent financial year. The major precepting authorities are Staffordshire County Council, Office of the Police and Crime Commissioner Staffordshire, Staffordshire Commissioner Fire & Rescue Service, (formerly Stoke-on-Trent and Staffordshire Fire and Rescue Authority).

In 2013/2014 the local government finance regime was revised with the introduction of the Business Rates Retention (50%) Scheme. Business Rates now forms part of the funding of local authorities whereby the income is shared between the Government/County Council/Fire Authority and the District Council. Stafford Borough are set a predetermined overall level of Business Rates income and retain 40% of that figure; any growth above that level is then subject to a 50% levy that is paid to the Staffordshire and Stoke-on-Trent Business Rates Pool. In 2019/20 the Council participated in a 75% pilot as part of the above pool whereby 75% of business rates (as compared to 50% under previous regimes) was retained in Staffordshire. The additional income being distributed in accordance with the governance arrangements for the pilot . Surpluses and deficits declared by the billing authority on 30 January each year are apportioned to the precepting bodies in the subsequent financial year.

The national code of practice followed by Local Authorities in England stipulates that a Collection Fund Income and Expenditure Account is included in the Council's accounts. The Collection Fund Balance Sheet is incorporated into the Council's Consolidated Balance Sheet.

2019/20 Total £000		Business Rates £000	2020/21 Council Tax £000	Total £000
	come			
,	ouncil Tax Receivable	-	85,762	85,762
	usiness Rates Receivable	27,415		27,415
132,370_Tc	otal Income	27,415	85,762	113,177
Ex	xpenditure			
Pı	recepts and Demands			
76,327 St	affordshire County Council	4,449	62,543	66,992
27,590 St	afford Borough Council	19,773	7,686	27,459
1,049 Pa	arishes	-	1,169	1,169
4,101 St	affordshire Commissioner Fire & Rescue Service	494	3,728	4,222
10,285 Of	ffice of the Police and Crime Commissioner Staffordshire	-	10,863	10,863
12,605_Pa	ayments to Central Government	24,716	-	24,716
131,957		49,432	85,989	135,421
CI	harges to Collection Fund			
356 W	rite offs of uncollectable amounts	(9)	(6)	(15)
408 In	crease in bad debts provision	1,046	1,084	2,130
(6,671) In	crease in provision for appeals	1,192	-	1,192
641 Tr	ransitional Protection Payments to Pool	466	-	466
173 Co	osts of Collection	172	-	172
- S	13A(1)(c) Discretionary Reliefs Funded by General Fund	-	(544)	(544)
1,555 Di	stribution of estimated Collection Fund Surplus (NNDR1)	(787)	2,286	1,499
128,419 To	otal Expenditure	51,512	88,809	140,321
(3,951) (S	Surplus)/Deficit for Year	24,097	3,047	27,144
M	ovement of Collection Fund Balances			
2,105 Ba	alance brought Forward	266	(2,112)	(1,846)
•	dd (Surplus)/Deficit for the Year	24,097	3,047	27,144
	alance Carried Forward	24,363	935	25,298

NOTES TO THE COLLECTION FUND INCOME AND EXPENDITURE ACCOUNT

1. Council Tax Base and Council Tax Levels

Council Tax income is derived from charges made to taxpayers according to the value of residential properties. Charges are levied in accordance with the valuation band assigned to a property.

The calculation of the Council Tax chargeable in any year is obtained by dividing the total of the precepts and the demands made on the fund by the Council's Tax Base, which represents the total equivalent number of Band D properties as adjusted for discounts and an estimated collection rate of 98.625%. The following shows how the tax base for the year was calculated and the amount of tax chargeable for the year.

Council Tax Base 2020/21

		Number of Properties		Band D
Band		(adj for discounts)	Ratio	Equivalent
Α	Disabled	32.94	5/9	18.30
Α		10,006.80	6/9	6,671.20
В		12,071.57	7/9	9,389.00
С		12,256.54	8/9	10,894.70
D		8,703.66	1	8,703.60
E		6,160.99	11/9	7,530.10
F		3,401.52	13/9	4,913.30
G		1,516.68	15/9	2,527.80
Н		75.00	2	150.00
		54,225.70		50,798.00
	Othe	r Adjustments and Discounts		(2,537.31)
				48,260.69

The actual Council Tax base for 2020/21 was 48,133.39, a decrease of 127.30 (0.002%)

2. Council Tax Chargeable for a Band D Property

2019/20		2020	/21
Council			Council
Tax		Precept	Tax
£		£000	£
1,246.23	Staffordshire County Council	62,543	1,295.95
156.30	Stafford Borough Council	7,686	159.27
22.09	Parish Council (Average)	1,169	24.21
216.56	Office of the Police and Crime Commissioner - Staffordshire	10,863	225.09
75.73	Staffordshire Commissioner Fire & Rescue Service	3,728	77.24
1,716.91	Total	85,989	1,781.76
	=		

Individual amounts chargeable are derived from the above according to property banding and individual Parish Demands.

3. Non-Domestic Rates (NDR)

The Council is responsible for the collection of Non-Domestic Rates from businesses in its area.

The rates payable, subject to reliefs and reductions, are calculated on the basis of Rateable Value of individual properties (provided by the Valuation Office Agency) multiplied by a specified rate as determined by Central Government. The specified rate for 2020/21 was 51.2p (2019/20 50.4p).

The total non-domestic rateable value at 31 March 2021 was £123.985 million (£126.365 million at 31 March 2020).

In addition to the local management of business rates, authorities are expected to finance appeals made in respect of rateable values as defined by the VOA and hence business rates outstanding as at 31 March 2021. As such, authorities are required to make a provision for these amounts. Appeals are charged and provided for in proportion to the precepting shares.

4. The Fund Balance

The movement in the Council Tax Collection Fund balance is summarised as follows:

Fund			Fund
Balance		Deficit in	Balance
at 31		year	at 31
March		(Net	March
2020		Position)	2021
£000		£000	£000
(220) Stafford Borough	Council	316	96
(1,532) Staffordshire Cour	nty Council	2,213	681
(266) Office of the Police	e and Crime Commissioner - Staffordshire	384	118
(94) Staffordshire Com	missioner Fire & Rescue Service	134	40
(2,112)		3,047	935

The movement in the Business Rates Collection Fund Balance is summarised as follows:

Fund			Fund
Balance		Deficit in	Balance
at 31		year	at 31
March		(Net	March
2020		Position)	2021
£000		£000	£000
106	Stafford Borough Council	9,639	9,745
(1,238)	Staffordshire County Council	3,300	2,062
1,395	Central Government	10,917	12,312
3	Staffordshire Commissioner Fire & Rescue Service	241	244
266		24,097	24,363

The deficit for the year includes a distribution of the estimated deficit of £0.787 million as at the 15 January 2020 position.

5. Precepts and Demands on the Collection Fund

The following authorities have made a Precept / Demand on the Collection Fund:

2019/20		2020/21		
Precept/				
Demand		Precept/		
plus		Demand		
Share of		for	Plus Share	Total Paid
Surplus	Council Tax	Year	of Surplus	in Year
£000		£000	£000	£000
7,423	Stafford Borough Council	7,686	237	7,923
1,049	Parishes	1,169	-	1,169
59,185	Staffordshire County Council	62,543	1,660	64,203
10,285	Office of the Police and Crime Commissioner -	10,863	288	11,151
	Staffordshire			-
3,597	Staffordshire Commissioner Fire & Rescue Service	3,728	101	3,829
81,539	•	85,989	2,286	88,275

The following authorities have made a demand on the Collection Fund for Business Rates (the Demand is determined in accordance with regulations) and reflects the estimate outturn reported to Government and other precepting bodies in the NNDR1 return and the designated percentage share:

2019/20		2020/21
Precept/		Precept/
Demand		Demand
for		for
Year	Business Rates	Year
£000		£000
20,167	Stafford Borough Council (40%)	19,773
17,142	Staffordshire County Council (9% 20-21) (34% 19-20)	4,449
12,605	Central Government (50% 20-21) (25% 19-20)	24,716
504	Staffordshire Commissioner Fire & Rescue Service (1%)	494
50,418		49,432

The precept percentages are different for 2019/20 as shown in the table above reflecting participation in 75% business rates pilot for 2019/20.

The precept/demand for the year includes the recovery of the deficit recorded in NNDR1 of £0.787 million in accordance with statutory requirements.

The amount in relation to Stafford Borough Council forms part of the General Fund accounts and is subject to the Tariffs and Levy arrangements of the Business Rates funding regime.

6. Provision for Appeals

As at 31 March 2021 the estimated value of appeals provision against Rateable Value amounts to £7.924 million. The provision is split into two periods covering 1 April 2010 to 31 March 2017 £1.275 million for the 2010 List and a period covering 1 April 2017 to 31 March 2021 £6.649 million for the 2017 List.

GLOSSARY OF FINANCIAL TERMS

For the purpose of the Statement of Accounts and the interpretation of CIPFA's Code of Practice, where appropriate, the following definitions have been adopted.

Accounting Concepts

The fundamental accounting principles that are applied to ensure that the Statement of Accounts 'present fairly' the financial performance and position of the local authority.

Accounting Policies

Accounting policies and estimation techniques are the principles, bases, conventions, rules and practices applied by the Council that specify how the effects of transactions and other events are to be reflected in its financial statements. An accounting policy, for example, will specify the estimation basis for accruals where there is uncertainty over the amount.

Accruals

The concept that items of income and expenditure are recognised as they are earned or incurred, not as money is received or paid.

Agent

This is where the Council when providing a service is acting as an intermediary which is not part of the councils core business.

Balance Sheet

This shows a summary of the overall financial position of the Council at the end of the financial year.

Business Rates

The level of business rates income eligible for pooling under the business rates retention funding regime.

Capital Adjustment Account

This reflects the difference between the cost of fixed assets consumed and the capital financing set aside to pay for them.

Capital Charges

Charges to service revenue accounts to reflect the cost of property, plant and equipment used in the provision of services.

Capital Expenditure

Expenditure on the acquisition of fixed assets or expenditure, which adds to and does not merely maintain existing assets.

Capital Receipts Reserve

Income received from the sale of capital assets a specified proportion of which may be used to finance new capital expenditure. The balance is set aside in the form of a provision to meet credit liabilities.

Carrying Amount

This is the amount at which an asset is recognised on the balance sheet after deducting any accumulated depreciation and impairment.

Cash Equivalents

Short term highly liquid investments that are convertible into cash within 24 hours and are subject to insignificant risk of changes in value.

CIPFA

The Chartered Institute of Public Finance and Accountancy (CIPFA) is one of the leading accountancy bodies in the United Kingdom and specialises in public services.

Code of Practice

This is the Statement of Recommended Practice which was the framework for published accounts to 31 March 2021.

Collection Fund

A fund accounting for Council Tax and Non-Domestic Rates received by the Council and the payments which are made from the fund including precepts to other authorities, the Council's own demand and payments to the NNDR pool.

Collection Fund Adjustment Account

This account represents the Council's share of deficit on the Collection Fund and absorbs timing differences in distribution of surplus / deficits between statutory requirements and full accruals accounting.

Community Assets

Assets which the Council intends to hold in perpetuity, that have no determinable useful life, and that may have restrictions on their disposal. Examples of community assets are parks and historic buildings.

Consistency

The concept that the accounting treatment of like items within an accounting period and from one period to the next is the same.

Corporate and Democratic Core

The corporate and democratic core comprises all activities which local authorities engage in specifically because they are elected, multi-purpose authorities. The cost of these activities are thus over and above those which would have been incurred by a series of independent, single purpose, nominated bodies managing the same services.

Current Service Cost

The increase in the present value of a defined benefit pension scheme's liabilities expected to arise from employee service in the current period.

Curtailment

For a defined benefit pension scheme, an event that reduces the expected years of future service of present employees or reduces for a number of employees the accrual of defined benefits for some or all of their future service. Curtailments include:

- termination of employees' services earlier than expected
- termination of, or amendment to the terms of, a defined benefit scheme so that some or all future service by current employees will no longer qualify for benefits or will qualify only for reduced benefits.

Creditors

Amounts owed by the Council for goods and services, where payments have not been made at the end of the financial year.

Debtors

Amounts owed to the Council for goods and services, where the income has not been received at the end of the financial year.

Deferred Credits

These consist of deferred capital receipts, which are amounts derived from the sales of assets which will be received in instalments over agreed periods of time.

Defined Benefit Pension Scheme

A pension or other retirement benefit scheme other than a defined contribution scheme. Usually, the scheme rules define the benefits independently of the contributions payable, and the benefits are not directly related to the investments of the scheme.

Depreciable Replacement Cost (DRC)

This is a method of valuation which provides the current cost of replacing an asset with its modern equivalent asset less deductions for all physical deterioration and all relevant forms of obsolescence.

Depreciation

The measure of the cost or revalued amount of the benefits of the property, plant & equipment that have been consumed during the period. Consumption includes wearing out, using up or other reduction in the useful life whether arising from use, effluxion of time or obsolescence through either changes in technology or demand for the goods and services produced by the asset.

Discontinued Operations

Operations comprise services and divisions of service as defined in CIPFA's Standard Classification of Income and Expenditure. An operation should be classified as discontinued if all of the following conditions are met:

- the termination of the operation is completed either in the period or before the earlier of three months after the commencement of the subsequent period and the date on which the financial statements are approved;
- the activities related to the operation have ceased permanently;
- the termination of the operation has a material effect on the nature and focus of the local authority's operations and represents a material reduction in its provision of local services resulting either from its withdrawal from a particular activity (whether a service or division of service or its provision in a specific geographical are) or from a material reduction in net expenditure in the local authority's continuing operations;
- the assets, liabilities, income and expenditure of operations and activities are clearly distinguishable
 physically, operationally and for financial reporting purposes. Operations not satisfying these conditions are
 classified as continuing.
- activities are discontinued where they cease completely and are not simply transferred to another part of the public sector.

Emoluments

All sums paid to or receivable by an employee and sums due by way of expenses allowances (as far as those sums are chargeable to UK income tax) and the money value of any other benefits received other than in cash. Pension contributions payable by either employer or employee are excluded.

Expected Rate of Return on Pension Assets

For a funded defined benefit pension scheme, the average rate of return, including both income and changes in fair value but net of scheme expenses, expected over the remaining life of the related obligation on the actual assets held by the scheme.

Fair Value

The price that would be received to sell an asset or paid to transfer a liability in an orderly transaction between market participants at the measurement date.

Fees and Charges

Income arising from the provision of services.

Finance Lease

A lease that transfers substantially all of the risks and rewards of ownership of property, plant or equipment to the lessee from the lessor. Such a transfer of risks and rewards may be presumed to occur if at the inception of the lease

the present value of the minimum lease payments, including any initial payment, amounts to substantially all of the fair value of the leased asset.

Financial Instruments

A financial instrument is any contract that gives rise to a financial asset of one entity and a financial liability or equity instrument of another. The term includes trade receivables and payables, borrowings, financial guarantees, bank deposits, investments, swaps, forwards and options, debt instruments with embedded swaps or embedded options.

Financial Reporting Standards (FRSs)

Statements prepared by the Accounting Standards Committee. Many of the Financial Reporting Standards (FRSs) and the earlier Statements of Standard Accounting Practice (SSAPs) apply to local authorities and any departure from these must be disclosed in the published accounts.

Financial Year

Period of time to which a Statement of Accounts relates. The financial year of the Council runs from 1st April to 31st March.

GAAP

GAAP (Generally Accepted Accounting Principles), is the standard framework of guidelines for financial accounting. It includes standards, conventions and rules accountants follow in recording and summarising transactions, and in the preparation of financial statements.

Government Grants

Assistance by government and inter-government agencies and similar bodies, whether local, national or international, in the form of cash or transfer of assets to a local authority in return for past or future compliance with certain conditions relating to the activities of the local authority.

Heritage Assets

These are assets held by the Council principally for their contribution to knowledge and culture, it does not relate to assets used in the delivery of services.

Impairment

A reduction in the value of a fixed asset below its carrying amount on the balance sheet.

Income and Expenditure Account

The Income and Expenditure account combines the income and expenditure relating to all the Council's functions including the General Fund and the Collection Fund. It is structured on the basis of the private sector and thereby excludes calculations done due to statutory and non statutory practices e.g. gains and losses on the sale of fixed assets and statutory provision for the repayment of debt.

Infrastructure Assets

Fixed assets that are inalienable, expenditure on which is recoverable only by continued use of the asset created. Examples of infrastructure are highways and footpaths.

Intangible Assets

Intangible assets are those assets whereby access to the future economic benefits that it represents is controlled by the reporting entity, either through custody or legal protection. Examples include development expenditure and goodwill.

Interest Cost

For a defined benefit pension scheme, the expected increase during the period in the present value of the scheme liabilities because the benefits are one period closer to settlement.

Investments

A long-term investment is an investment that is intended to be held for use on a continuing basis in the activities of the Council. Investments should be classified only where an intention to hold the investment for the long term can clearly be demonstrated or where there are restrictions as to the investor's ability to dispose of the investment. Investments which do not meet the above criteria should be qualified as current assets.

Leasing

Method of financing the provision of various capital assets, usually in the form of an operating lease, which do not provide for the title to the asset to pass to the Council.

Liquid Resources

Current investments that are readily disposable by the Council without disrupting its business and are readily convertible to cash.

Minimum Revenue Provision (MRP)

The minimum amount which must be charged to the Council's revenue accounts each year and set aside as a provision to meet the Council's credit liabilities.

National Non-Domestic Rate (NNDR)

Amounts payable to local authorities from non-domestic properties. The rate poundage is set nationally and amounts collected by local authorities are subject to arrangements as determined under the business rates retention scheme.

Net Book Value

Amount at which property, plant & equipment are included in the balance sheet, i.e. their historical cost or current value value less the cumulative amounts provided for depreciation.

Net Current Replacement Cost

Cost of replacing or recreating the particular asset in its existing condition and in its existing use, i.e. the cost of its replacement or of the nearest equivalent asset, adjusted to reflect the current condition of the existing asset.

Net Debt

The Council's borrowings less cash and liquid resources. Where cash and liquid resources exceed borrowings, reference should be to net funds rather than net debt.

Net Realisable Value

Open market value of the asset in its existing use (or open market value in the case of non-operational assets), less the expenses to be incurred in realising the asset.

Non Distributed Costs

These are overheads that are not apportioned to services to accord with CIPFA's Best Value Accounting Code of Practice.

Non-Operational Assets

Fixed assets held by a local authority but not directly occupied, used or consumed in the delivery of services. Examples of non-operational assets are investment properties and assets that are surplus to requirements, pending sale or redevelopment.

Operating Leases

A lease other than a finance lease.

Operational Assets

Fixed assets held and occupied, used or consumed by the local authority in the direct delivery of those services for which it has either a statutory or discretionary responsibility.

Past Service Cost

For a defined benefit pension scheme, the increase in the present value of the scheme liabilities related to employee service in prior periods arising in the current period as a result of the introduction of, or improvement to, retirement benefits.

Post Balance Sheet Events

Events, both favourable and unfavourable, which occur between the balance sheet date and the date on which the Statement of Accounts is signed by the responsible financial officer.

Precept

Demands made upon the collection fund by other authorities (Staffordshire County, Police and Fire Authorities) for the services that they provide.

Principal

This is when the Council is providing a service as part of its own core business.

Prior Year Adjustments

Those material adjustments applicable to prior years arising from changes in accounting policies or from the correction of fundamental errors. They do not include normal recurring conditions or adjustments of accounting estimates made in prior years.

Property, plant & equipment

Tangible assets that yield benefits to the local authority and the services it provides for a period of more than one year.

Provisions

Amounts set aside to meet liabilities or losses which are likely to be incurred but where the amount remains uncertain.

Prudence

The concept that revenue is not anticipated but is recognised only when realised in the form either of cash or of other assets, the ultimate cash realisation of which can be assessed with reasonable certainty.

Public Works Loan Board (PWLB)

Central Government Agency which lends money to local authorities usually at interest rates which are more favourable than those found elsewhere.

Related Party

Two or more parties are related where one party has control or is able to influence the financial or operational policies of another.

Reserves

Sums set aside to meet future expenditure for specific purposes.

Revaluation Reserve

This is used to record the net gain from revaluations made after 1 April 2007.

Revenue Expenditure

Expenditure on the day-to-day running of the Council, including employee costs, running expenses and capital financing costs.

Revenue Expenditure Funded from Capital Under Statute (Formerly Deferred Charges)

Expenditure that is not capital in accordance with generally accepted accounting principles but which statute allows to be funded from capital resources.

Revenue Support Grant (RSG)

Grant paid to local authorities by Central Government to help finance its general expenditure. It is determined under the SSA system.

Scheme Liabilities

The liabilities of a defined benefit pension scheme for outgoings due after the valuation date. Scheme liabilities measured using the projected unit method reflect the benefits that the employer is committed to provide for service up to the valuation date.

SeRCOP

SeRCOP (Service Reporting Code of Practice) provides guidance on local authority financial reporting to stakeholders below the Statement of Accounts level. It aims to ensure consistency in reporting across local authorities.

Settlement

An irrevocable action that relieves the employer (or the defined benefit pension scheme) of the primary responsibility for a pension obligation and eliminates significant risks relating to the obligation and the assets used to effect the settlement. Settlements include:

- a lump-sum cash payment to scheme members in exchange for their rights to receive specified pension henefits:
- the purchase of an irrevocable annuity contract sufficient to cover vested benefits; and
- the transfer of scheme assets and liabilities relating to a group of employees leaving the scheme.

Stocks

The amount of unused or unconsumed stocks held in expectation of future use. When use will not arise until a later period, it is appropriate to carry forward the amount to be matched to the use or consumption when it arises.

Termination Benefits

These are employee benefits payable as a result of either an entity's decision to terminate an employee's employment before the normal retirement date or an employee's decision to accept voluntary redundancy in exchange for those benefits.

Useful Life

Period over which the local authority will derive benefits from the use of a fixed asset.